NOIDA INSTITUTE OF ENGINEERING AND TECHNOLOGY, GREATER NOIDA (An Autonomous Institute)



Affiliated to

DR. A.P.J. ABDUL KALAM TECHNICAL UNIVERSITY, LUCKNOW



Evaluation Scheme & Syllabus

For

B. Tech in Computer Science and Engineering (Artificial Intelligence & Machine Learning) (AIML) First Year

(Effective from the Session: 2020-21)

NOIDA INSTITUTE OF ENGINEERING & TECHNOLOGY, GREATER NOIDA (An Autonomous Institute)

B. TECH [CSE(AI&ML)]

Evaluation Scheme SEMESTER I

Sl. No	Subject	Subject	Periods		Periods		Periods		Periods		Periods		Evaluation Schemes			End Semester		Credit
	Codes	3	L	T	P	CT	TA	TOTAL	PS	TE	PE							
	3 WEEKS COMPULSORY INDUCTION PROGRAM																	
1	AAS0104	Mathematical Foundations- I	3	1	0	30	20	50		100		150	4					
2	AAS0101A	Engineering Physics	3	1	0	30	20	50		100		150	4					
		Problem Solving using																
3	ACSE0101	Python	3	0	0	30	20	50		100		150	3					
4	AASL0101	Professional Communication	2	0	0	30	20	50		100		150	2					
5	AAS0151A	Engineering Physics Lab	0	0	2				25		25	50	1					
		Problem Solving using																
6	ACSE0151	Python Lab	0	0	2				25		25	50	1					
		Professional Communication																
7	AASL0151	Lab	0	0	2				25		25	50	1					
		Engineering Graphics & Solid																
8	AME0152	Modelling	0	0	3				25		25	50	1.5					
		MOOCs (For B.Tech. Hons.																
9		Degree)																
		TOTAL										800	17.5					

NOIDA INSTITUTE OF ENGINEERING & TECHNOLOGY, GREATER NOIDA (An Autonomous Institute)

B. TECH [CSE(AI&ML)]

Evaluation Scheme SEMESTER II

Sl.	Subject	Subject	P	Periods Evaluation Schemes		Periods Evaluation Schemes End Semester		Total	Credit				
No.	Codes		L	T	P	CT	TA	TOTAL	PS	TE	PE		
	AAS0204	Mathematical											
1	AA30204	Foundations – II	3	1	0	30	20	50		100		150	4
2	ACSE0203	Design Thinking-I	3	1	0	30	20	50		100		150	4
	AEC0201	Basic Electrical and											
3	AECUZUI	Electronics Engineering.	3	1	0	30	20	50		100		150	4
	ACSE0202	Problem Solving using											
4	ACSLUZUZ	Advanced Python	3	1	0	30	20	50		100		150	4
5		Foreign Language*	2	0	0	30	20	50		50		100	2
		Basic Electrical and											
	AEC0251	Electronics Engineering											
6		Lab	0	0	2				25		25	50	1
	ACSE0252	Problem Solving using											
7	ACSLUZSZ	Advanced Python Lab	0	0	2				25		25	50	1
	AME0251	Digital Manufacturing											
8	, 114120231	Practices	0	0	3				25		25	50	1.5
		MOOCs (For B.Tech.											
9		Hons. Degree)											
		TOTAL										850	21.5

Mini Project or Internship (3-4 weeks) shall be conducted during summer break after II semester and will be assessed during III semester

* List of MOOCs (NPTEL) Based Recommended Courses for first year B. Tech Students

- 1. Developing Soft Skills and personality-Odd Semester-8 Weeks-3 Credits
- 2. Enhancing Soft Skills and personality-Even Semester-8 Weeks-3 Credits

* AICTE Guidelines in Model Curriculum:

After successful completion of 166 credits, a student shall be eligible to get Under Graduate degree in Engineering. A student will be eligible to get Under Graduate degree with Honours only, if he/she completes additional university recommended courses only (Equivalent to 20 credits; NPTEL Courses of 4 Weeks, 8 Weeks and 12 Weeks shall be of 2, 3 and 4 Credits respectively) through MOOCs. For registration to MOOCs Courses, the students shall follow NPTEL Site http://nptel.ac.in/ as per the NPTEL policy and norms. The students can register for these courses through NPTEL directly as per the course offering in Odd/Even Semesters at NPTEL. These NPTEL courses (recommended by the University) may be cleared during the B. Tech degree program (not necessary one course in each semester). After successful completion of these MooCs courses the students, shall, provide their successful completion NPTEL status/certificates to the University (COE) through their college of study only. The student shall be awarded Hons. Degree (on successful completion of MOOCS based 20 credit) only if he/she secures 7.50 or above CGPA and passed each subject of that Degree Programme in single attempt without any grace marks.

*Foreign Language:

- 1. AASL0202 French
- 2. AASL0203 German
- 3. AASL0204 Japanese

	B. TECH. FIRST YEAR				
Course Code	AAS0104	L	Т	Р	Credit
Course Title	Mathematical Foundations— I	3	1	0	4
linear algebra, di with standard con advanced level of	ive: The objective of this course is to familiarize the gradular fferential calculus-I, differential calculus-II and vector spancepts and tools from intermediate to advanced level that mathematics and applications that they would find useful it. Knowledge of Mathematics upto 12 th standard.	ce. It aims will enabl	s to e	quip m to	the students
1	Course Contents / Syllabus				
UNIT-I	Matrix Algebra				8 hours
Inverse and Ran	s: Symmetric, Skew-symmetric and Orthogonal Matrices; Ck of matrix using elementary transformations, System of Hamilton Theorem and its application, Eigen values and eigen values and eigen values.	linear equ	uatio	ns, C	
UNIT-II	Vector Space				10 hours
Vector spaces, ba Orthogonalization	sis,dimension, linear transformations, rank and nullity theor	rem, inner	proc	luct	spaces and
UNIT-III	Differential Calculus-I				8 hours
	rentiation (nth order derivatives), Leibnitz theorem and it n and Polar co-ordinates, Partial derivatives, Total detections. Differential Calculus-II			-	
	urin's theorems for a function of one and two variables, Jaco	bians An	nrox	imat	
-	and Minima offunctions of several variables, Lagrange Met	-	-		
UNIT-V	Aptitude-I		Ī		8 hours
Simplification ,	Percentage, Profit, loss & discount, Average, Number & S	Series, Coo	ding	& de	coding
CO 1 Apply to	ne: After completion of this course students are ab		nd li	near	K ₃
	transformation. Explain the concept of vector space, linear transformation and orthogonalization. K ₂				
	ne concept of successive differentiation and partial differentiation and partial differentiatives .	erentiation	nto s	olve	K ₃
CO 4 Apply pa	artial differentiation for evaluating maxima, minima, series	and Jacob	ians.		K ₃
	e problems of Profit, Loss, Number & Series, Coding & dec	adin a			K ₃

- (1) B. V. Ramana, Higher Engineering Mathematics, Tata Mc Graw-Hill Publishing Company Ltd..
- (2) B. S. Grewal, Higher Engineering Mathematics, Khanna Publisher.
- (3) R K. Jain & S R K. Iyenger, Advance Engineering Mathematics, Narosa Publishing House.

Reference Books:

- (1) E. Kreyszig, Advance Engineering Mathematics, John Wiley & Sons.
- (2) Peter V. O'Neil, Advance Engineering Mathematics, Thomson (Cengage) Learning.
- (3) Maurice D. Weir, Joel Hass, Frank R. Giordano, Thomas, Calculus, Eleventh Edition, Pearson.
- (4) D. Poole, Linear Algebra: A Modern Introduction, 2nd Edition, Brooks/Cole.
- (5) Ray Wylie C and Louis C Barret, Advanced Engineering Mathematics, Tata Mc-Graw-Hill; Sixth Edition.
- (6) Veerarajan T., Engineering Mathematics for first year, Tata McGraw-Hill, New Delhi.
- (7) P. Sivaramakrishna Das and C. Vijayakumari, Engineering Mathematics, 1st Edition, Pearson India Education Services Pvt. Ltd
- (8) Advanced Engineering Mathematics. Chandrika Prasad, Reena Garg.
- (9) Engineering Mathemathics I. Reena Garg.
- (10)Quantitative Aptitude by R.S. Aggrawal.
- (11) A.R. Vasishtha, J.N. Sharma, Linear Algebra, Krishna Publication.

Link:

Unit 1	https://www.youtube.com/watch?v=kcL5WWJjmIU
	https://www.youtube.com/watch?v=VTHz4gjzsKI
	https://youtu.be/56dEt9EOZ_M
	https://www.youtube.com/watch?v=njDiwB43w80
	https://www.youtube.com/watch?v=N33SOw1A5fo
	https://www.youtube.com/watch?v=yLi8RxqfowA
	www.math.ku.edu/~lerner/LAnotes/Chapter5.pdf
	http://www.math.hawaii.edu/~lee/linear/sys-eq.pdf
	https://youtu.be/41Y38WjHbtE
	https://www.youtube.com/watch?v=4jcvZmMK_28
	https://www.youtube.com/watch?v=G4N8vJpf7hM
	https://www.youtube.com/watch?v=r5dIXpssvrA
	https://youtu.be/ZX5YnDMzwbs
	http://web.mit.edu/2.151/www/Handouts/CayleyHamilton.pdf
	https://www.youtube.com/watch?v=iKQESPLDnnI
	https://math.okstate.edu/people/binegar/3013-S99/3013-116.pdf
	https://www.youtube.com/watch?v=kGdezES-bDU
Unit 2	https://youtu.be/0gHg5X6ng_4
	https://youtu.be/zvRdbPMEMUI
	https://youtu.be/ERfbtPBEYVA
	https://youtu.be/ZFQteSfxMss
J. Company	

Unit 3	https://www.youtube.com/watch?v=tQxk5IX9S_8&list=PLbu_fGT0MPstS3DTIyqkUecSW_7axd
	<u>xKe</u>
	https://www.youtube.com/watch?v=U5sGFf0DjLs&t=34s
	https://www.youtube.com/watch?v=TCPPvRfHtXw
	https://www.youtube.com/watch?v=PkuPGKSacu0&list=PL2FUpm_Ld1Q3H00wVFuwjWOo1gt
	MXk1eb
	https://www.youtube.com/watch?v=QeWrQ9Fz3Wo&t=22s
	https://www.youtube.com/watch?v=5dFrWCE6bHg
	https://www.youtube.com/watch?v=WX6O9TiFYsA&t=110s
	https://www.youtube.com/watch?v=GII1ssdR2cg&list=PLhSp9OSVmeyK2yt8hdoo3Qze3O0Y67
	<u>qaY</u>
Unit 4	https://www.youtube.com/watch?v=6tQTRlbkbc8
	https://www.youtube.com/watch?v=McT-UsFx1Es
	https://www.youtube.com/watch?v=_1TNtFqiFQo
	https://www.youtube.com/watch?v=X6kp2o3mGtA
	https://www.youtube.com/watch?v=btLWNJdHzSQ
	https://www.youtube.com/watch?v=jiEaKYI0ATY
	https://www.youtube.com/watch?v=r6lDwJZmfGA
	https://www.youtube.com/watch?v=Jk9xMY4mPH8
	https://www.youtube.com/watch?v=fqq_UR4zhfI
	https://www.youtube.com/watch?v=G0V_yp0jz5c
	https://www.youtube.com/watch?v=9-tir2V3vYY
	https://www.youtube.com/watch?v=jGwA4hknYp4
Unit 5	https://www.GovernmentAdda.com

	B.TECH FIRST YEAR					
Course Code	AAS0101A I	L	T	P	Cred	dit
Course Title	Engineering Physics	3	1	0	4	
Course objec	tive:					
1	To provide the knowledge of Relativistic Mechanics and	th	eir ı	ıses	to	
	engineering applications.					
2	To provide the knowledge of Quantum Mechanics and to ex	xp]	lore			
	possible engineering utilization.					
3	To provide the knowledge of interference and diffraction.					
4	To provide the knowledge of the phenomenon of semicondo	uc	tors	and i	ts	
	uses to engineering applications.					
5	To provide the basic knowledge of Optical Fiber and Laser	W	hich	is		
	necessary to understand the working of modern engineering	g to	ools	and		
	techniques.					
Pre-requisite	s: Newton's laws of motions, scalar and vectors, ele	ec	tric	ity a	nd magi	netism
basic laws of	optics.					
	Course Contents / Syllabus					
UNIT-I	Relativistic Mechanics				8 hours	}
Frame of refer	ence, Inertial & non-inertial frames, Galilean transform	nat	ions	, M	ichelson	Morle
experiment, Pos	tulates of special theory of relativity, Lorentz transformation	ıs,	Len	gth c	contractio	n, Tim
dilation, Veloci	y addition theorem, Variation of mass with velocity, Eins	tei	n's	mass	energy 1	relation
Relativistic relat	ion between energy and momentum, Massless particle.					
Some engineering	ng applications(qualitative): Global positioning system (GPS)), 1	Appl	icatio	on to Sate	ellites.
UNIT-II	Quantum Mechanics				8	hour
Introduction to v	vave-particle duality, de Broglie matter waves, Phase and gro	շալ	vel	ociti	es, Heisei	nberg's
uncertainty prin	ciple and its applications, Wave function characteristics and s	sig	nific	ance	, Time-	
dependent and time- independent Schrödinger's wave equations, Particle in one-dimensional rigid box,						
Theory of Quantum excitation of the Higgs field (Higgs Boson or GOD particle)(qualitative).						
	Wave Optics				10	hour
UNIT-III					. 1 1	cources
	s, Interference in uniform and wedge shaped thin films, Ne	ce	ssity	of e	extended	sources
Coherent source	s, Interference in uniform and wedge shaped thin films, Ne and its applications, Fraunhofer diffraction at single slit and a		-			
Coherent source Newton's Rings		at (dout	ole sl	it, absent	spectra
Coherent source Newton's Rings Diffraction grat	and its applications, Fraunhofer diffraction at single slit and a	at (dout	ole sl	it, absent	spectra
Coherent source Newton's Rings	and its applications, Fraunhofer diffraction at single slit and a	at (dout	ole sl	it, absent ower of	spectra

Fermi-Dirac probability distribution function, Position of Fermi level in intrinsic semiconductors and extrinsic semiconductors, variation of Fermi level with temperature (qualitative), Photovoltaic effect,

working of a solar cell on the basis of band diagrams and Applications.

(b) Basics of magnetic, and semiconductor memories

UNIT-V Fiber Optics & Laser

8 hours

Fiber Optics: Introduction to fiber optics, Acceptance angle, Numerical aperture, Normalized frequency, Classification of fiber, Attenuation and Dispersion in optical fibers.

Laser: Absorption of radiation, Spontaneous and stimulated emission of radiation, Einstein's coefficients, Population inversion, Ruby Laser, He-Ne Laser.

Recent applications of optical fibers and Laser (Qualitative): Laser-guided UAV (Drone).

Course outcome: After completion of this course students will be able to:

CO 1	Solve the relativistic mechanics problems	K1,K2,K3
CO 2	Apply the concept of quantum mechanics	K1,K2,K3
CO 3	Apply the laws of optics and their application in various processes	K1,K2,K3
CO 4	Define the laws of semiconductors.	K1,K2
CO 5	Explain the working of modern engineering tools and techniques of optical fiber and laser.	K1,K2

Text books

- 1. A. Beiser, Concepts of Modern Physics (McGraw Hill)
- 2. Brijlal&Subramanian,Optics (S. Chand)
- 3. Neeraj Mehta, Applied Physics for Engineers (PHI Learning, New)

Reference Books

- 1. Robert Resnick, Introduction to Special Theory of Relativity (Wiley)
- 2. Katiyar and Pandey, Engineering Physics: Theory and Practical (Wiley India)
- 3. H. K. Malik and A. K. Singh, Engineering Physics- (McGrawHill)
- 4. J.W. Jewett , Jr. and R. A. Serway , Physics for Scientists and Engineers with Modern Physics,7th Edn. (CENGAGE Learning)
- 5. C. Kittel, Solid State Physics,7th Edn. (Wiley Eastern)
- 6. V. Raghavan, Materials Science and Engineering (Prentice Hall, India)
- 7. S.O. Pillai, Solid State Physics,5th Edn (New Age International)
- 8. R. Booker and E. Boysen, Nanotechnology (Wiley Publ.)
- 9. K.Rajagopal, Engineering Physics, 2nd Edn. (PHI Learning)
- 10. G. Aruldhas, Engineering Physics (PHI Learning)
- 11. S.D. Jain and G.S. Sahasrabudhe, Engineering Physics (Universities Press)
- 12. L. F. Bates, Modern Magnetism, (Cambridge Univ. Press)
- 13. F.T.S.Yu, X.-Y.Yang, Introduction to Optical Engineering (Cambridge Univ. Press)
- 14. G.Keiser, Optical Communications Essentials (Tata McGrawHill)

B TECH FIRST YEAR (COMMON COURSE) T P ACSE0101 L Credit **Course Code** 3 3 0 0 **Course Title Problem solving using Python Course objective:** 1 To impart knowledge of basic building blocks of Python programming 2 To provide skills to design algorithms for problem solving 3 To impart the knowledge of implementation and debugging of basic programs in Python 4 To disseminate the knowledge of basic data structures

Pre-requisites:Students are expected to be able to open command prompt window or terminal window, edit a text file, download and install software, and understand basic programming concepts.

To provide the knowledge of file system concepts and its application in

5

data handling

Course Contents / Syllabus

UNIT-I	Basics of python programming	8 hours				

Introduction: Introduction to computer system, algorithms, Ethics and IT policy in company, Feature of object-oriented programming, A Brief History of Python, Applications areas of python, The Programming Cycle for Python, Python IDE, Interacting with Python Programs. Elements of Python:keywords and identifiers, variables, data types and type conversion, operators in python, expressions in python, strings.

UNIT-II Decision Control Statements

Conditionals: Conditional statement in Python (if-else statement, its working and execution), Nested-if statement and elif statement in Python, Expression Evaluation & Float Representation.

8 hours

8 hours

Loops: Purpose and working of loops, while loop, For Loop, Nested Loops, Break and Continue, pass statement.

UNIT-III Function and Modules

Introduction of Function, calling a function, Function arguments, built in function, scope rules, Passing function to a function, recursion, Lambda functions

Modules and Packages: Importing Modules, writing own modules, Standard library modules, dir() Function, Packages in Python

UNIT-IV	BasicData structures in Python	8 hours	
----------------	--------------------------------	---------	--

Strings: Basic operations, IndexingandSlicing of Strings, Comparing strings, Regular expressions.

Python BasicData Structure: Sequence, Unpacking Sequences, Mutable Sequences, Lists, ListComprehension, Looping in lists, Tuples, Sets, Dictionaries

UNIT-V File and Exception handling

Files and Directories: Introduction to File Handling in Python, Reading and Writing files, Additional file methods, Working with Directories.

8 hours

Exception Handling, Errors, Run Time Errors, Handling IO Exception, Try-except statement, Raise, Assert

Searching & Sorting: Simple search & Binary search, Selection Sort, Merge Sort

Course outco	ome: At the end of course, the student will be abl	e to
CO 1	Write simple python programs.	K_2, K_3
CO 2	Develop python programs using decision control statements	K_3, K_6
CO 3	Implement user defined functions and modules in python	K ₂
CO 4	Implement python data structures –lists, tuples, set, dictionaries	K ₃
CO 5	Perform input/output operations with files in python and implement searching, sorting and merging algorithms	K_3, K_4

Text books

- (1) Magnus Lie Hetland, "Beginning Python-From Novice to Professional"—Third Edition, Apress
- (2) Python Programming using Problem solving approach by ReemaThareja OXFORD Higher education
- (3) Kenneth A. Lambert, —Fundamentals of Python: First Programs, CENGAGE Learning, 2012.

Reference Books

- (1) John V Guttag, —Introduction to Computation and Programming Using Python", Revised and expanded Edition, MIT Press, 2013
- (2) Charles Dierbach, —Introduction to Computer Science using Python: A Computational Problem Solving Focus, Wiley India Edition, 2013.
- (3) Allen B. Downey, "Think Python: How to Think Like a Computer Scientist", 2nd edition, Updated for Python 3, Shroff/O'Reilly Publishers, 2016
- (4) Robert Sedgewick, Kevin Wayne, Robert Dondero: Introduction to Programming in Python: An Inter-disciplinary Approach, Pearson India Education Services Pvt. Ltd.,2016.
- (5) Timothy A. Budd, -Exploring Python, Mc-Graw Hill Education (India) Private

Ltd.,2015.

(6) Guido van Rossum and Fred L. Drake Jr, —An Introduction to Python – Revised and updated for Python 3.2, Network Theory Ltd., 2011.

E-book and E-Content

- (1) https://www.pdfdrive.com/hacking-hacking-practical-guide-for-beginners-hacking-with-pythn-e182434771.html
- (2) https://www.pdfdrive.com/python-programming-python-programming-for-beginners-python-programming-for-intermediates-e180663309.html
- (3)https://www.pdfdrive.com/python-algorithms-mastering-basic-algorithms-in-the-python-language-e175246184.html
- (4) https://www.pdfdrive.com/python-algorithms-mastering-basic-algorithms-in-the-python-language-e160968277.html
- (5) https://docs.python.org/3/library/index.html
- (6) https://www.w3schools.com/python/
- (7) https://www.py4e.com/materials

Reference Links

Unit-1 https://nptel.ac.in/courses/106/106/106106182/

Unit-2 https://nptel.ac.in/courses/106/106/106106212/

Unit-3 https://nptel.ac.in/courses/106/106/106106145/

Unit-4- https://nptel.ac.in/courses/106/106/106106145/

Unit-5- https://nptel.ac.in/courses/106/106/106106145/

[Unit-2]- https://www.youtube.com/watch?v=PqFKRqpHrjw

[Unit – 3]- https://www.youtube.com/watch?v=m9n2f9lhtrw https://www.youtube.com/watch?v=oSPMmeaiQ68

[Unit 4]- https://www.youtube.com/watch?v=ixEeeNjjOJ0&t=4s

[Unit-5]- https://www.youtube.com/watch?v=NMTEjQ8-AJM

After Completing Course Student may get certification in python using following links:

Link for Certification:

https://swayam.gov.in/nd1 noc19 cs41/preview

https://aktu.ict.iitk.ac.in/courses/python-programming-a-practical-approach/

	AASL0101	LTP	Credit
Course Title	Professional Communication	2 0 0	02
Course object	ive:	1	
1	• The objective of the course is to ensure that the students can communicate effectively, in clear and correct English, in a style appropriate to the occasion.		
2	• The course provides a foundation in the four basic skills LSRW (Listening, Speaking, Reading, Writing) of language learning, aligned to an International Business English Certification.		

• All the students must take an assessment exam to ascertain their level of skill in English and undergo a brief induction course in it.

Course Contents / Syllabus UNIT-I Introduction & Reading Skills 7 Hours Introduction to ESP Reading basics (skimming, scanning, churning, & assimilation) Reading comprehension Reading texts for paraphrasing & note making; diagram, chart, picture reading Critical reading of texts through suggested list of books UNIT-II Writing Skills 10 Hours Vocabulary building - word formation; root words, prefixes &suffixes; synonyms; antonyms; homophones; abbreviations; one-word substitutes Requisites of a good sentence

- Common errors subject-verb agreement and concord, tenses, articles, preposition; punctuation
- Paragraph writing

UNIT-III Listening Skills	5 Hours
➤ Process of listening	
> Types of listening	
Overcoming barriers to listening	
Tips for effective listening	
Exercises on listening skills	
UNIT-IV Speaking Skills	8 Hours
➤ Skills of effective speaking	

- Applied phonetics phoneme, syllable, word accent
- > Stress, rhythm& intonation in English
- ➤ Neutral accent difficulties of non-native speakers of English
- > Speaking with confidence

UNIT-V Public Speaking

10 Hours

- > Components of effective speaking in the workplace
- ➤ Public speaking Kinesics, Chronemics, Proxemics
- ➤ Voice dynamics
- > Basics of Presentation, PPT support
- ➤ Online Presentations & Etiquette
- > Facing an Interview

Course outcome:

At the end of the course students will be able to

CO 1	Understand the basic objective of the course and comprehend texts
	for professional reading tasks in preparation for an International
	Certification in Business English.
CO 2	Write professionally in simple and correct English.
CO 3	Interpret listening tasks for better professional competence.
CO 4	Recognize the elements of effective speaking with emphasis on applied phonetics.
CO 5	Apply the skill of speaking at the workplace.
Text books	

- 1. Cambridge English Business Benchmark (Pre-intermediate to Intermediate), 2nd edition, Norman Whitby, Cambridge University Press, 2006, UK.
- 2. Improve Your Writing ed. V.N. Arora and Laxmi Chandra, Oxford Univ. Press, 2001, New Delhi.
- 3. Technical Communication Principles and Practices by Meenakshi Raman & Sangeeta Sharma, Oxford Univ. Press, 2016, New Delhi.

Reference Books

- 1. Talbot, Fiona. Improve Your Global Business English Kogan Page, 2012.
- 2. Leech Geoffrey. Communicative Grammar of English Pearson Education Harlow, United Kingdom, 1994.
- 3. Sethi J. Course in Phonetics and Spoken EnglishPrentice Hall India Learning Private Limited; 2 edition (1999)
- 4. Rebecca Corfield. Preparing the Perfect CV. Kogan Page Publishers, 2009.
- 5. Anderson, Paul V. Technical communication. 8th ed. Cengage Learning, 2011.
- 6. IELTS 11: General Training with answers. Cambridge English

		B. TECH FIRS	ΓYEAR		
Cou	rse Code	AAS0151A		LTP	Credit
Cou	rse Title	Engineering Physics Lab		0 0 2	1
		Suggested list of E	xperiment		1
Sr.	Name of Ex	periment			
No.	(Minimum T	en experiments should be performed	rmed)		
1	To determine t	he wavelength of monochromatic ligh	nt by Newton's ring.		
2	To determine	the focal length of two lenses by no	dal slide and to verif	y the formu	la for the focal
		pination of two lenses.		•	
3	To determine t	he specific rotation of cane sugar solu	tion using Polarimete	er.	
4		he wavelength of spectral lines using			
5		he specific resistance of a given wire	•		
6		ariation of magnetic field along the a			coil and then to
	1	dius of the coil.	,	-	
7	To verify Stefa	n's Law by electrical method.			
8	To Study the 1	Hall effect and determine the Hall Co	efficient, carrier dens	sity and mob	oility of a given
	semiconductor	material using hall effect setup.			
9	To determine t	he energy band gap of a given semice	onductor material.		
10	To determine th	e coefficient of viscosity of a liquid.			
11	Calibration of	a voltmeter using potentiometer.			
12	Calibration of a	ammeter using potentiometer.			
13	To determine l	E.C.E. of copper using Tangent or He	lmholtz galvanometer		
14	To determine	the magnetic susceptibility of a ferr	omagnetic salt (FeCl	3) by using	Quincke's tube
	method.				
15	To study the	hysteresis curve and then to estin	nate the retentively	and coerciv	ity of a given
	ferromagnetic				
16		he angle of divergence of laser beam			
17		he wavelength of laser using diffracti			
18	To determine t	he numerical aperture of optical fiber	•		
Lab	Course Out	come: After completion of this of	course students wil	lbeable to:	
CO	1 Apply the 1	practical knowledge of the phenomeno	on of interference, dif	fraction and	polarization.
CO	2 Understand	energy band gap and resistivity.			
СО	3 Develop th	e measurement techniques of magneti	sm.		
CO	4 Analyze th	e flow of liquids.			
Link	K:				
Unit	1 https://www	v.youtube.com/watch?v=lzBKlY4f1XA&	list=PL10WTjZXSIlHI	KMnU4UCxp	PsH-
	<u>yAf_n1O68</u>	zindex=11			

Unit 2	http://nptel.ac.in/, http://www.mit.edu/				
Unit 3	https://www.youtube.com/watch?v=bWTxf5dSUBE ,http://ocw.mit.edu/				
	http://nptel.ac.in/				
Unit 4	https://www.youtube.com/watch?v=6vyYRnLvnqI				
Unit 5	https://www.youtube.com/watch?v=0GD-18Jqnro,				
	https://www.youtube.com/watch?v=dQhhcgn8YZo				

	B. TECH FIRST YEAR					
Lab Cod	e ACSE0151 L T P	Credit				
Lab Title	e Problem Solving using Python Lab 0 0 2	1				
Course ou	tcome: At the end of course, the student will be able to					
CO 1	Write simple python programs.	K_2, K_3				
CO 2	Implement python programs using decision control statements	K ₃ , K ₆				
CO 3	Writing python programs using user defined functions and modules K_2					
CO 4	Implement programs using python data structures –lists, tuples, set, K ₃ dictionaries					
CO 5	Write programs to perform input/output operations on files	K_3, K_4				

List of Experiment:

	List of Fundamental Programs	
S.N.	Program Title	Catagory
1	Python Program to print "Hello Python"	Basic
2	Python Program to read and print values of variables of different data types.	Basic
3	Python Program to perform arithmetic operations on two integer numbers	Basic
4	Python Program to Swap two numbers	Basic
5	Python Program to convert degree Fahrenheit into degree Celsius	Operators
6	Python Program to demonstrate the use of relational operators.	Operators
7	Python Program to understand the working of bitwise and logical operators.	Operators
8	Python Program to calculate roots of a quadratic equation.	Conditional
9	Python Program to check whether a year is leap year or not.	Conditional
10	Python Program to find smallest number among three numbers.	Conditional
11	Python Program to make a simple calculator.	Conditional
12	Python Program to find the factorial of an integer number.	Loop
13	Python Program to find the reverse of an integer number.	Loop
14	Python Program to find and print all prime numbers in a list.	Loop
15	Python Program to Find the Sum of 'n' Natural Numbers	Loop
16	Python Program to print sum of series: $-1/2 + 2/3 + 3/4 + \dots + n/(n+1)$	Loop
17	Python Program to print pattern using nested loop	Loop
18	Python Program to Display the multiplication Table of an Integer	Loop
19	Python Program to Print the Fibonacci sequence	Loop
20	Python Program to Check Armstrong Number	Loop
21	Python Program to Find Armstrong Number in an Interval	Loop

22	Python Program to check Using function whether a passed string is	Function				
	palindrome or not					
23	Python Program using function that takes a number as a parameter, check	Function				
	whether the number is prime or not.					
24	PythonProgram using function that computes gcd of two given numbers.	Function				
25	Python Program to Find LCM of two or more given numbers.	Function				
26	Python Program to Convert Decimal to Binary, Octal and Hexadecimal	Function				
27	Python Program To Find ASCII value of a character	Basic				
28	Python Program to Display Calendar	Loop				
29	Python Program to Add Two Matrices	Loop				
30	Python Program to Multiply Two Matrices	Loop				
31	Python Program to Transpose a Matrix	Loop				
32	Python Program to Sort Words in Alphabetic Order	Sorting				
33	Python Program to Display Fibonacci Sequence Using Recursion	Recursion				
34	Python Program to Find Factorial of Number Using Recursion	Recursion				
35	Python Program that implements different string methods.	String				
36	Python Program that validates given mobile number. Number should start	String				
	with 7, 8 or 9 followed by 9 digits.					
37	Python Program to implement various methods of a list.	List				
38	Python Program that has a nested list to store toppers details. Edit the details	List				
	and reprint them.					
39	Python Program to swap two values using tuple assignment.	Tuple				
40	Python Program that has a set of words in English language and their	Dictionary				
	corresponding Hindi words. Define dictionary that has a list of words in					
	Hindi language and their corresponding Hindi Sanskrit. Take all words from					
	English language and display their meaning in both languages.					
41	Python Program that inverts a dictionary.	Dictionary				
42	Python Program that reads data from a file and calculates percentage of	File				
	white spaces, lines, tabs, vowels and consonants in that file.					
43	Python Program that fetches data from a given url and write it in a file.	File				
44	Python Program to understand the concept of Exception Handling	Exception				
		Handling				
45	Python Program to implement linear and binary search	Searching				
46	Python Program to sort a set of given numbers using Bubble sort	Sorting				
S.No.	Word Problem Experiments	1				
1.	String Rotation					
	Problem Description					
	Rotate a given String in the specified direction by specified magnitude.					
	After each rotation make a note of the first character of the rotated String, aft	er all rotation				
	are performed the accumulated first character as noted previously will form a					

say FIRSTCHARSTRING.

Check If FIRSTCHARSTRING is an Anagram of any substring of the Original string. If yes print "YES" otherwise "NO". Input

The first line contains the original string s. The second line contains a single integer q. The ith of the next q lines contains character d[i] denoting direction and integer r[i] denoting the magnitude.

Constraints

1 <= Length of original string <= 30

1 <= q <= 10

Output

YES or NO

Explanation

Example 1

Input

carrace

3

L 2

R 2

L 3

Output

NO

Explanation

After applying all the rotations, the FIRSTCHARSTRING string will be "rcr" which is not anagram of any sub string of original string "carrace".

2. Jurassic Park

Problem Description

Smilodon is a ferocious animal which used to live during the Pleistocene epoch (2.5 mya—10,000 years ago). Scientists successfully created few smilodons in an experimental DNA research. A park is established and those smilodons are kept in a cage for visitors.

This park consists of Grasslands(G), Mountains(M) and Waterbodies(W) and it has three gates (situated in grasslands only). Below is a sample layout.

W	М	G	G	G	G
М	G	W	G	М	М
G	G	G	G	G	G
W	G	G	М	W	G

Before opening the park, club authority decides to calculate Safety index of the park. The procedure of the calculation is described below. Please help them to calculate.

Safety Index calculation

Assume a person stands on grassland(x) and a Smilodon escapes from the cage situated on

grassland(y). If the person can escape from any of those three gates before the Smilodon able to catch him, then the grassland(x) is called safe else it is unsafe. A person and a Smilodon both take 1 second to move from one area to another adjacent area(top, bottom, left or right) but a person can move only over grasslands though Smilodon can move over grasslands and mountains.

If any grassland is unreachable for Smilodon(maybe it is unreachable for any person also), to increase safe index value Club Authority use to mark those grasslands as safe land. Explained below

W	M	G	G	G	G	
М	G	W	G(x)	М	М	
G	W	G	G(y)	G	G	
W	G(z)	W	M	W	G	

For the above layout, there is only one gate at (4,6)

Y is the position of Smilodon's cage

X is not safe area

Z is a safe area as is it not possible for smilodon to reach z

Safety index=(total grassland areas which are safe*100)/total grassland area

Constraints

- i. $3 \le R, C \le 10^3$
- ii. Gates are situated on grasslands only and at the edge of the park
- iii. The cage is also situated in grassland only
- iv. The position of the cage and the position of three gates are different

Input Format

The first line of the input contains two space-separated integers R and C, denoting the size of the park (R*C)

The second line contains eight space-separated integers where

First two integers represent the position of the first gate

3rd and 4th integers represent the position of second gate

5th and 6th integers represent the position of third gate respectively

The last two integers represent the position of the cage

Next R lines, each contains space separated C number of characters. These R lines represent the park layout.

Output

Safety Index accurate up to two decimal places using Half-up Rounding method

Explanation

Example 1

Input

44

11213113

G GGG G W W M

G G W W

MGMM

Output

75.00

3. Bank Compare

Problem Description

There are two banks; Bank A and Bank B. Their interest rates vary. You have received offers from both bank in terms of annual rate of interest, tenure and variations of rate of interest over the entire tenure.

You have to choose the offer which costs you least interest and reject the other.

Do the computation and make a wise choice.

The loan repayment happens at a monthly frequency and Equated Monthly Installment (EMI) is calculated using the formula given below:

EMI = loanAmount * monthlyInterestRate/(1 - 1 / (1

+monthlyInterestRate)^(numberOfYears * 12))

Constraints

i. 1 <= P <= 1000000

ii. 1 <=T <= 50

iii. 1<= N1 <= 30

iv. $1 \le N2 \le 30$

Input Format

First line: P – principal (Loan Amount) Second line: T – Total Tenure (in years).

Third Line: N1 is number of slabs of interest rates for a given period by Bank A. First slab starts from first year and second slab starts from end of first slab and so on.

Next N1 line will contain the interest rate and their period.

After N1 lines we will receive N2 viz. the number of slabs offered by second bank.

Next N2 lines are number of slabs of interest rates for a given period by Bank B. First slab starts from first year and second slab starts from end of first slab and so on.

The period and rate will be delimited by single white space.

Output

Your decision – either Bank A or Bank B.

Explanation

Example 1

Input

10000

20

3

5 9.5

_	
	10 9.6
	5 8.5
	3
	10 6.9
	5 8.5
	5 7.9
	Output Bank B
	Bank B
Г	

4. Cross Words

Problem Description

A crossword puzzle is a square grid with black and blank squares, containing clue numbers (according to a set of rules) on some of the squares. The puzzle is solved by obtaining the solutions to a set of clues corresponding to the clue numbers.

The solved puzzle has one letter in each of the blank square, which represent a sequence of letters (consisting of one or more words in English or occasionally other languages) running along the rows (called "Across", or "A") or along the columns (called "Down" or "D"). Each numbered square is the beginning of an Across solution or a Down solution. Some of the across and down solutions will intersect at a blank square, and if the solutions are consistent, both of them will have the same letter at the intersecting square.

In this problem, you will be given the specifications of the grid, and the solutions in some random order. The problem is to number the grid appropriately, and associate the answers consistently with the clue numbers on the grid, both as Across solutions and as Down solutions, so that the intersecting blank squares have the same letter in both solutions.

Rules for Clue Numbering

The clue numbers are given sequentially going row wise (Row 1 first, and then row2 and so on)

Only blank squares are given a clue number

A blank square is given a clue number if either of the following conditions exist (only one number is given even if both the conditions are satisfied)

It has a blank square to its right, and it has no blank square to its left (it has a black square to its left, or it is in the first column). This is the beginning of an Across solution with that number

It has a blank square below it, and no blank square above it (it has a black square above it or it is in the first row). This is the beginning of a Down solution with that number

Constraints

- i. 5<=N<=15
- ii. 5<=M<=50

Input Format

The input consists of two parts, the grid part and the solution part

The first line of the grid part consists of a number, N, the size of the grid (the overall grid is N x N) squares. The next N lines correspond to the N rows of the grid. Each line is

comma separated, and has number of pairs of numbers, the first giving the position (column) of the beginning of a black square block, and the next giving the length of the block. If there are no black squares in a row, the pair "0,0" will be specified. For example, if a line contains "2,3,7,1,14,2", columns 2,3,4 (a block of 3 starting with 2), 7 (a block of 1 starting with 7) and 14,15 (a block of 2 starting with 14) are black in the corresponding row.

The solution part of the input appears after the grid part. The first line of the solution part contains M, the number of solutions. The M subsequent lines consist of a sequence of letters corresponding to a solution for one of the Across and Down clues. All solutions will be in upper case (Capital letters)

Output

The output is a set of M comma separated lines. Each line corresponds to a solution, and consists of three parts, the clue number, the letter A or D (corresponding to Across or Down) and the solution in to that clue (in upper case)

The output must be in increasing clue number order. If a clue number has both an Across and a Down solution, they must come in separate lines, with the Across solution coming before the Down solution.

Explanation

Example 1

Input

5

5,1

1,1,3,1,5,1

0,0

1,1,3,1,5,1

1,1

5

EVEN

ACNE

CALVE

PLEAS

EVADE

Output

1,A,ACNE

2,D,CALVE

3,D,EVADE

4,A,PLEAS

5,A,EVEN


5. Skateboard

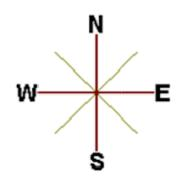
Problem Description

The amusement park at Patagonia has introduced a new skateboard competition. The skating surface is a grid of N x N squares. Most squares are so constructed with slopes that it is possible to direct the skateboard in any of up to three directions of the possible four (North ,East, South or West, represented by the letters N, E, S and W respectively). Some squares however have a deep drop from the adjacent square from which it is impossible to go to any adjacent square. These are represented by D (for Drop) in that square. The objective is to maneuver the skateboard to reach the South East corner of the grid, marked F.

Each contestant is given a map of the grid, which shows where the Drop squares are (marked D), where the Final destination is (marked F), and, for each other square, the directions it is possible to maneuver the skateboard in that square.

The contestant draws lots to determine which of the squares on the boundaries of the grid on the North or the West of the grid (the top or the left in the diagram) he or she should start in. Then, using a map of the grid, he or she needs to try to reach the South East corner destination by maneuvering the skateboard.





In some cases, it is impossible to reach the destination. For example, in the diagram above, if one starts at the North East corner (top right in the diagram), the only way is to go is South, until the Drop square is reached (three squares South), and the contestant is stuck there.

A contestant asks you to figure out the number of squares at the North or West boundary (top or left boundary in the map) from which it is feasible to reach the destination.

Constraints

Input Format

The first line of the input is a positive integer N, which is the number of squares in each side of the grid.

The next N lines have a N strings of characters representing the contents of the map for that corresponding row. Each string may be F, representing the Final destination, D,

representing a drop square, or a set of up to three of the possible four directions (N,E,S,W) in some random order. These represent the directions in which the contestant can maneuver the skateboard when in that square.

Output

The output is one line with the number of North or West border squares from which there is a safe way to maneuver the skateboard to the final destination.

Explanation

Example 1

Input

6

ES,ES,SE,ES,ES,S

SE,ES,SE,ES,ES,S

ES,ES,SE,ES,SE,S

ES,SE,ES,SE,E,D

SE,ES,D,WSE,NES,NS

E,E,NE,E,E,F

Output

6. Chakravyuha

Problem Description

During the battle of Mahabharat, when Arjuna was far away in the battlefield, Guru Drona made a Chakravyuha formation of the Kaurava army to capture YudhisthirMaharaj. Abhimanyu, young son of Arjuna was the only one amongst the remaining Pandava army who knew how to crack the Chakravyuha. He took it upon himself to take the battle to the enemies.

Abhimanyu knew how to get power points when cracking the Chakravyuha. So great was his prowess that rest of the Pandava army could not keep pace with his advances. Worried at the rest of the army falling behind, YudhisthirMaharaj needs your help to track of Abhimanyu's advances. Write a program that tracks how many power points Abhimanyu has collected and also uncover his trail

A Chakravyuha is a wheel-like formation. Pictorially it is depicted as below




Fig 1. Chakravyuha

A Chakravyuha has a very well-defined co-ordinate system. Each point on the co-ordinate system is manned by a certain unit of the army. The Commander-In-Chief is always located at the centre of the army to better co-ordinate his forces. The only way to crack the Chakravyuha is to defeat the units in sequential order.

A Sequential order of units differs structurally based on the radius of the Chakra. The radius can be thought of as length or breadth of the matrix depicted above. The structure i.e. placement of units in sequential order is as shown below

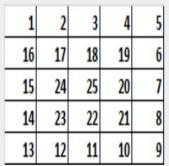


Fig 2. Army unit placements in Chakravyuha of size 5

The entry point of the Chakravyuha is always at the (0,0) co-ordinate of the matrix above. This is where the 1st army unit guards. From (0,0) i.e. 1st unit Abhimanyu has to march towards the center at (2,2) where the 25th i.e. the last of the enemy army unit guards. Remember that he has to proceed by destroying the units in sequential fashion. After destroying the first unit, Abhimanyu gets a power point. Thereafter, he gets one after destroying army units which are multiples of 11. You should also be a in a position to tell YudhisthirMaharaj the location at which Abhimanyu collected his power points.

Input Format:

First line of input will be length as well as breadth of the army units, say N

Output Format:

- Print NxN matrix depicting the placement of army units, with unit numbers delimited by (\t) Tab character
- Print Total power points collected
- Print coordinates of power points collected in sequential fashion (one per line)
- Constraints: $0 < N \le 100$

Sample Input and Output

S.	Input	Output
NO.		
1	2	1 2
		4 3
		Total Power points: 1
		(0,0)

	2	5	1 2 3 4 5	
			16 17 18 19 6	
			15 24 25 20 7	
			14 23 22 21 8	
			13 12 11 10 9	
			Total Power points : 3	
			(0,0)	
			(4,2)	
			(3,2)	

7. Exam Efficiency

Problem Description

In an examination with multiple choice questions, the following is the exam question pattern.

- X1 number of One mark questions, having negative score of -1 for answering wrong
- X2 number of Two mark questions, having negative score of -1 and -2 for one or both options wrong
- X3 number of Three mark questions, having negative score of -1, -2 and -3 for one, two or all three options wrong
- Score Required to Pass the exam: Y
- For 1,2 and 3 mark questions, 1,2 and 3 options must be selected. Simply put, once has to attempt to answer all questions against all options.

Identify the minimum accuracy rate required for each type of question to crack the exam. Calculations must be done up to 11 precision and printing up to 2 digit precision with ceil value

Input Format:

First line contains number of one mark questions denoted by X1,

Second line contains number of two mark questions denoted by X2

Third line contains number of three mark questions denoted by X3

Fourth line contains number of marks required to pass the exam denoted by Y.

Output Format:

Minimum Accuracy rate required for one mark question is 80%

Minimum Accuracy rate required for Two mark question is 83.33%

Minimum Accuracy rate required for Three mark question is 90%

Note: - If the mark required to pass the exam can be achieved by attempting without attempting any particular type of question then show message similar to, One mark question need not be attempted, so no minimum accuracy rate applicable

Sample Input and Output

S.No.	Input	Output	Explanation

		1	1	1
	1	20	One mark questions need not be	If one got full marks in two
		30	attempted, so no minimum	marks question and three
		30	accuracy rate applicable.	marks question then total
		120	Minimum Accuracy rate required	accuracy can be 0 in one
			for Two mark question is 58.33%	mark question
			Minimum Accuracy rate required	
			for Three mark question is 72.23%	In same way it will be done
				for two marks and three
				marks question
	2	20	Minimum Accuracy rate required	If one got full marks in two
		30	for one mark question is 100%	marks question and three
		30	Minimum Accuracy rate required	marks question then total
		170	for Two mark question is 100%	accuracy should be 100% in
			Minimum Accuracy rate required	one mark question to pass the
			for Three mark question is 100%	exam.
				In same way it will be done
				for two marks and three
				marks question
0		4 6 1	LDE	

8. Calculate Salary and PF

Problem Description

Calculate the Final Salary & Final Accumulated PF of an Employee working in ABC Company Pvt. Ltd. The Company gives two Increments (i.e. Financial Year Increment & Anniversary Increment) to an Employee in a Particular Year.

The Employee must have Completed 1 Year to be Eligible for the Financial Year Increment. The Employee who are joining in the month of Financial Year Change (i.e. April) are considered as the Luckiest Employee's, because after completion of 1 Year, they get Two Increments

(Financial Year Increment & Anniversary Increment).

Rate of Interest for the Financial Year Increment = 11%.

Rate of Interest for the Anniversary Increment = 12%.

From 4th Year, the Financial Year Increment will be revised to 9%.

From 8th Year, the Financial Year Increment will be revised to 6%.

The Company is giving special Increment for the Employee who have completed 4 years & 8 years respectively.

So, the Anniversary Increment of the Employee for the 4th Year will be 20% and the Anniversary Increment of the Employee for the 8th year will be 15%.

Calculate the Final Salary after N number of Years as well as Calculate the Accumulated PF of the Employee after N number of Years.

Please Note that, the Rate of Interest for calculating PF for a Particular Month is 12%. Moreover, take the upper Limit of the amount if it is in decimal (For e.g. - If any Amount

turns out to be 1250.02, take 1251 for the Calculation.)

Input Format:

- i. Joining Date in dd/mm/yy format
- ii. Current CTC.
- iii. Number of Years for PF & Salary Calculation.

Output Format:

i. Salary after the Specified Number of Years (i.e. CTC after N number of Years) in the following format

Final Salary =

ii. Accumulated PF of the Employee after N number of Years in the following format

Final Accumulated PF =

Constraints:

Calculation should be done upto 11-digit precision and output should be printed with ceil value

Sample Input and Output

S.No.	Input	Output
1	5	Final Salary = 13924
	01/01/2016	Final Accumulated PF = 2665
	10000	
	2	
2	19/01/2016	Final Salary = 14718
	6500	Final Accumulated PF = 4343
	4	

9. ISL Schedule

Problem Description

The Indian Soccer League (ISL) is an annual football tournament.

The group stage of ISL features N teams playing against each other with following set of rules:

- i. N teams play against each other twice once at Home and once Away
- ii. A team can play only one match per day
- iii. A team cannot play matches on consecutive days
- iv. A team cannot play more than two back to back Home or Away matches
- v. Number of matches in a day has following constraints
 - a. The match pattern that needs to be followed is -
 - Day 1 has two matches and Day 2 has one match,
 - Day 3 has two matches and Day 4 has one match and so on
 - b. There can never be 3 or more matches in a day
- vi. Gap between two successive matches of a team cannot exceed floor(N/2) days where floor is the mathematical function floor()
- vii. Derby Matches (any one)

- a. At least half of the derby matches should be on weekend
- b. At least half of the weekend matches should be derby matches

Your task is to generate a schedule abiding to above rules.

Input Format:

First line contains number of teams (N).

Next line contains state ID of teams, delimited by space

Output Format:

Match format: Ta-vs-Tb

where Ta is the home team with id a and Tb is the away team with id b.

For each day print the match(es) in following format:-

Two matches:- "#D Ta-vs-Tb Tm-vs-Tn"

One match:- "#D Tx-vs-Ty"

where D is the day id and [a, b, m, n, x, y] are team ids.

Constraints:

i.
$$8 \le N \le 100$$

Note:

- Team ids are unique and have value between 1 to N
- Day id starts with 1
- Every 6th and 7th day are weekends
- Derby is a football match between two teams from the same state

Sample Input and Output

S.No.	Input	Output
1	8	#1 T1-vs-T6 T3-vs-T5
	12543166	#2 T7-vs-T4
		#3and so on

Note: - There can be multiple correct answers for the same test cases. For better understanding of test case refer this PDF. This PDF contains one of the correct answer for a test case.

Explanation:

There are 8 teams with following information: -

Team ID	1	2	3	4	5	6	7	8
State ID	1	2	5	4	3	1	6	6

10. Longest Possible Route

Problem Description

Given an MxN matrix, with a few hurdles arbitrarily placed, calculate the cost of longest possible route from point A to point B within the matrix.

Input Format:

- i. First line contains 2 numbers delimited by whitespace where, first number M is number of rows and second number N is number of columns
- ii. Second line contains number of hurdles H followed by H lines, each line will contain one hurdle point in the matrix.
- iii. Next line will contain point A, starting point in the matrix.
- iv. Next line will contain point B, stop point in the matrix.

Output Format:

Output should display the length of the longest route from point A to point B in the matrix.

Constraints:

- i. The cost from one position to another will be 1 unit.
- ii. A location once visited in a particular path cannot be visited again.
- **iii.** A route will only consider adjacent hops. The route cannot consist of diagonal hops.
- iv. The position with a hurdle cannot be visited.
- v. The values MxN signifies that the matrix consists of rows ranging from 0 to M-1 and columns ranging from 0 to N-1.
- **vi.** If the destination is not reachable or source/ destination overlap with hurdles, print cost as -1.

Sample Input and Output

S. No.	Input	Output	Explanation
1	3 10	24	Here matrix will be of size 3x10 matrix with a hurdle at
	3		(1,2), $(1,5)$ and $(1,8)$ with starting point A $(0,0)$ and stop point
	1 2		B(1,7)
	1 5		
	1 8		3 10
	0 0		3 (no. of hurdles)
	1 7		1 2
			1 5
			1 8
			0 0 (position of A)
			17 (position of B)
			(->) count is 24. So final answer will be 24. No other route
			longer than this one is possible in this matrix.
2	2 2	-1	No path is possible in this 2*2 matrix so answer is -1
	1		
	0 0		
	1 1		
	0 0		

11. Min Product array Problem Description

The task is to find the minimum sum of Products of two arrays of the same size, given that k modifications are allowed on the first array. In each modification, one array element of the first array can either be increased or decreased by 2.

Note- the product sum is Summation (A[i]*B[i]) for all i from 1 to n where n is the size of both arrays

Input Format:

- i. First line of the input contains n and k delimited by whitespace
- ii. Second line contains the Array A (modifiable array) with its values delimited by spaces
- iii. Third line contains the Array B (non-modifiable array) with its values delimited by spaces

Output Format:

Output the minimum sum of products of the two arrays

Constraints:

- i. $1 \le N \le 10^5$
- ii. $0 \le |A[i]|, |B[i]| \le 10^5$
- iii. $0 \le K \le 10^{9}$

Sample Input and Output

S.No.	Input	Output
1	3 5	-31
	1 2 -3	
	-2 3 -5	
2	5 3	25
	2 3 4 5 4	
	3 4 2 3 2	

Explanation for sample 1:

Here total numbers are 3 and total modifications allowed are 5. So we modified A[2], which is -3 and increased it by 10 (as 5 modifications are allowed). Now final sum will be (1 * -2) + (2 * 3) + (7 * -5)

$$-2 + 6 - 35$$

-31

-31 is final answer.

Explanation for sample 2:

Here total numbers are 5 and total modifications allowed are 3. So we modified A[1], which is 3 and decreased it by 6 (as 3 modifications are allowed).

Now final sum will be

12. Consecutive Prime Sum

Problem Description

Some prime numbers can be expressed as a sum of other consecutive prime numbers. For example, 5 = 2 + 3, 17 = 2 + 3 + 5 + 7, 41 = 2 + 3 + 5 + 7 + 11 + 13. Your task is to find out how many prime numbers which satisfy this property are present in the range 3 to N subject to a constraint that summation should always start with number 2.

Write code to find out the number of prime numbers that satisfy the above-mentioned property in a given range.

S.	Input	Output	Comment
No.			
1	20	2	(Below 20, there are 2 such members: 5 and 17) $5 = 2+3$ $17 = 2+3+5+7$
2	15	1	

Input Format:

First line contains a number N

Output Format:

Print the total number of all such prime numbers which are less than or equal to N.

Constraints:

2<N<=12.000.000.000

13. kth largest factor of N

Problem Description

A positive integer d is said to be a factor of another positive integer N if when N is divided by d, the remainder obtained is zero. For example, for number 12, there are 6 factors 1, 2, 3, 4, 6, 12. Every positive integer k has at least two factors, 1 and the number k itself. Given two positive integers N and k, write a program to print the kth largest factor of N.

Input Format:

The input is a comma-separated list of positive integer pairs (N, k)

Output Format:

The kth highest factor of N. If N does not have k factors, the output should be 1.

Constraints:

1 < N < 10000000000. 1 < k < 600. You can assume that N will have no prime factors which are larger than 13.

Example 1

Input:

12,3

Output:

4

Explanation:

N is 12, k is 3. The factors of 12 are (1,2,3,4,6,12). The highest factor is 12 and the third largest factor is 4. The output must be 4

14. Coins Distribution Question (or Coins Required Question)

Problem Description

Find the minimum number of coins required to form any value between 1 to N, both inclusive. Cumulative value of coins should not exceed N. Coin denominations are 1 Rupee, 2 Rupee and 5 Rupee.

Let's understand the problem using the following example. Consider the value of N is 13, then the minimum number of coins required to formulate any value between 1 and 13, is 6. One 5 Rupee, three 2 Rupee and two 1 Rupee coins are required to realize any value between 1 and 13. Hence this is the answer.

However, if one takes two 5 Rupee coins, one 2 rupee coins and two 1 rupee coins, then to all values between 1 and 13 are achieved. But since the cumulative value of all coins equals 14, i.e., exceeds 13, this is not the answer.

Input Format

A single integer value

Output Format

Four Space separated Integer Values

1st – Total Number of coins

2nd – number of 5 Rupee coins.

3rd – number of 2 Rupee coins.

4th – number of 1 Rupee coins.

Constraints

0<n<1000

Sample Input:

13

Sample Output:

6132

S. NO.	Debugging Experiments					
1.	Write error/output in the following code.					
	# abc.py					
	deffunc(n):					
	return n + 10					
	func('Hello')					
2.	Write the output of the following code.					

```
if not a or b:
          print 1
       elif not a or not b and c:
          print 2
       elif not a or b or not b and a:
          print 3
       else:
          print 4
       Write error/output in the following code.
3.
       count = 1
       defdoThis():
          global count
          for i in (1, 2, 3):
            count += 1
       doThis()
       print count
       Write the output of the following code.
4.
       check1 = ['Learn', 'Quiz', 'Practice', 'Contribute']
       check2 = check1
       check3 = check1[:]
       check2[0] = 'Code'
       check3[1] = 'Mcq'
       count = 0
       for c in (check1, check2, check3):
          if c[0] == 'Code':
            count += 1
          if c[1] == 'Mcq':
            count += 10
       print count
       What is the output of the following program?
5.
```

```
D = dict()
       for x in enumerate(range(2)):
          D[x[0]] = x[1]
          D[x[1]+7] = x[0]
       print(D)
6.
       What is the output/error in the following program?
       D = \{1:1,2:'2','1':1,'2':3\}
       D['1'] = 2
       print(D[D[D[str(D[1])]])
       What is the output/error in the following program?
7.
       D = \{1 : \{'A' : \{1 : "A"\}, 2 : "B"\}, 3 : "C", 'B' : "D", "D" : 'E'\}
       print(D[D[D[1][2]]], end = " ")
       print(D[D[1]["A"][2]])
       What is the output/error in the following program?
8.
       D = dict()
       for i in range (3):
          for j in range(2):
            D[i] = j
       print(D)
9.
       What is the output/error in the following program?
       x = ['ab', 'cd']
       for i in x:
       x.append(i.upper())
       print(x)
       What is the output/error in the following program?
10.
       i = 1
       while True:
          if i\%3 == 0:
            break
          print(i)
       i + = 1
```

Course (Code	AASL0151	LTP	Credit
Course 7	Title	Professional Communication Lab	0 0 2	1
		Suggested list of Experiment	1	
Sr. No.	Nan	ne of Experiment		
1	Exte	mpore speech& Jam Sessions (4 hrs)		
2	Grou	p Discussion (4 hrs)		
3	Prese	entations (Individual and group) (4 hrs)		
4	Liste	ning Practice (2 hrs)		
5	News	s/ Book Review (Presentation based) (4 hrs)		
Lab Cou	urse (Outcome:		
At the end	of the	course students will be able to -		
CO 1	Learn	n to use English language for communicating ideas.		
CO 2	Deve	elop interpersonal skills and leadership abilities.		
CO 3	Pract	ice their public speaking skills and gain confidence	in it.	
CO 4	Reali	ze the importance of analytical listening during cor	nmunication	
CO 5	Appl	y critical thinking skills in interpreting texts and dis	scourses.	

		B. TECH FIRST YEAR		
Course	Code	AME0152	LTP	Credi
Course '	Title	Engineering Graphics & Solid Modelling	0 0 3	1.5
Course	objective:			
1	To familia	rize the students with the concepts of Engineering Graphics an	nd provide	
	understand	ing of the drafting, principles, instruments, standards, conven	tions of	
	drawings, s	scales, curves etc.		
2	To impart l	knowledge about projections of point, lines and planes.		
3	To make t	he students able tounderstandorthographic projections of s	imple solids	s and
	their sectio	ns and development of curves for lateral surfaces		
4	To make th	nem capable to prepare engineering drawing using CAD softw	are.	
5	To make th	nem capable to prepare engineering drawing using CREO soft	ware.	
Pre-req	uisites: Kno	owledge of basic geometry.		
		Course Contents / Syllabus		
UNIT-I		Introduction		6 hour
Introducti	on to engine	ering graphics, Convention for Lines and their uses, Symbols	for differen	it materia
and surfac	e finish, Met	hods of dimensioning, Scales, Cycloidal curves and involutes	. (1 Sheet)	
UNIT-I		Projection of points, lines and planes		6 hour
Projection	of points, lin	nes and planes. (1 Sheet)	<u> </u>	
UNIT-I	II	Projection of solids and Sections of solids and		6 hou
		Development of surfaces		
	ohic projectio f regular soli	ns of regular solids. Projection of section of regular solids. Ids(2 sheet)	Developmen	t of later
UNIT-I	V	Introduction to CAD		9 hour
fillet, char systems, Drawing 1	mfer, hatch e Drawing pra practice using	ter Aided Drawing: Drawing practice using various command tc.), Absolute coordinate systems, Polar coordinate systems of ctice using dimensioning, Drawing of 2D planes; circle, g 3D primitives; Drawing of cone Prism, pyramid etc.; Creat orking drawings of various mechanical systems. (4 Sheets)	and relative polygons, e	coordina ellipse et
UNIT-V	7	Introduction to CREO		9 hou
based, ske	etch entities- et, chamfer, c	Parametric, features of CREO, concepts- modeling, parametrin inference lines, center lines, circle, arc, ellipse, rectangle, slouffset, trim, extend, split, mirror, move, copy, rotate, scale, string triangles,	ts, polygon,	etc, sketo
,	outcome:	After completion of this course students will be able to	of Scales,	

CO 2	Draw and develop the projections of points lines and planes.	K_1, K_2
CO 3	Draw orthographic projection of solids and their sections and draw the lateral surfaces.	K ₃
CO 4	Apply CAD software to draw 2D and 3D drawing.	K ₂
CO 5	Apply CREO software to draw 2D and 3D drawing.	K_2, K_3

Text books

A Textbook of Engineering Drawing- Dr R.K. Dhawan, S.Chand Publication, Revised edition-2015

Engineering Graphics and Design- P.S. Gill, Katson books, Revised edition-2018

Reference Books

- (1) **Engineering Drawing** N.D. Bhatt & V.M. Panchal, 48thedition, 2005- Charotar Publishing House, Gujarat.
- (2) **Computer Aided Engineering Drawing** S. Trymbaka Murthy, I.K. International Publishing House Pvt. Ltd., New Delhi, 3rdrevised edition-2006

Video links

Unit 1

https://www.youtube.com/watch?v=uojN7SOHPBw

https://youtu.be/w2-a EzO4-Q

https://www.youtube.com/watch?v=n9iQcttWHAo

Unit 2

https://www.youtube.com/watch?v=fK4h5gM73w8&list=PLIhUrsYr8yHxEk_Jv8yOatnDcr6KYK3j

 $\underline{https://www.youtube.com/watch?v=FtugLo9DMw8\&list=PLIhUrsYr8yHz_FkG5tGWXaNbIxVcibQvV}$

https://www.youtube.com/watch?v=AoNIOxnxDO0&list=PLIhUrsYr8yHx7TVB51jN3HZVyW3R6RiBg

Unit 3

 $\underline{https://www.youtube.com/watch?v=YV4RZNQ2yB8\&list=PLIhUrsYr8yHxARPzEFz1nXgt8j6xF_tEm}$

https://www.youtube.com/watch?v=vlYAGkWmiW8&list=PLIhUrsYr8yHwdB96ft6c0Uwc4SDCLuG1v &index=5

https://www.youtube.com/watch?v=Vo9LC9d7FQA&list=PLIhUrsYr8yHxVky7bfrnbRcdXcHjT_K83&i

youtube.com/watch?v=t9gepMkey0w&list=PLItCiRV7ABU4SUL7gYOSiwmMlN1t -gQl&index=2

Unit 4

https://www.youtube.com/watch?v=ifM0JQ6-Nus

https://www.youtube.com/watch?v=tHrfxjgFQt8

https://www.youtube.com/watch?v=c1kGuiYEHh0

https://www.youtube.com/watch?v=UKpCFYWK7q4&t=14s

https://www.youtube.com/watch?v=R8Hd7DUZcF0

https://www.youtube.com/watch?v=rzXWDgfcxec

https://www.youtube.com/watch?v=QnN8A1mIUYY

https://www.youtube.com/watch?v=Gx3yy5lKumA

https://www.youtube.com/watch?v=tnylweRokkw

Unit 5

https://www.youtube.com/watch?v=sVWsUS 7V6s

https://www.youtube.com/watch?v=KsMil9ND5E8

https://www.youtube.com/watch?v=GGxmUWBoqcg

			B. TECH FIRST YEAR					
Course Co	de	AME015	52	LTP	Credit			
Course Title Engineer		Engineeri	ng Graphics & Solid Modelling	0 0 3	1.5			
			Suggested list of Experiment					
Sheet No.	Exp	eriment	Name of Experiment					
	No.							
1.	1		To draw plain scale and diagonal scale.					
2.	1		To draw projection of points, lines and planes.					
3.	1		To draw orthographic projection of regular solids.					
	2		To draw section of regular solids.					
4.	1		To draw development of lateral surfaces of simple	solids.				
	2		To draw cycloidal or involute curve.					
5.	1		Initiating the Graphics Package; Setting the paper s	ize, space; s	etting the			
			limits, units; use of snap and grid commands in Aut	toCAD				
	1		To create 2D view of a center pin with given dimen:	sions in Aut	oCAD.			
6.	2		To create 2D view of abase plate with given dimensions in AutoCAD.					
	3		To create 2D view of a bush with given dimensions	in AutoCAD				
	1		To create 3D view of a washer in AutoCAD.					
7.	2		To create 3D view of a guide pin in AutoCAD.					
	3		To create 3D view of a lock nut in AutoCAD.					
8.	1		To create drawings of given machine components in	n AutoCAD				
9.	1		To understand basic of CREO					
	2		To understand basic sketching in CREO					
10.	1		To understand basic par modelling in CREO us	ing differen	t options			
			aiding constructions like extrude, hole, ribs, shell et	tc.				
11.	1		Introduction to CREO Parametric 'sketch feature	es' (revolve	e, sweep,			
			helical sweep, sweep blend etc.					
12.	1		Introduction to CREO Parametric 'edit features'	(group, cop	y, mirror			
tool) and 'place features' (holes, shells and drafts).								

	B. TECH FIRST YEAR				
Course Code	AAS0204	L	T	P	Credit
Course Title	MATHEMATICAL FOUNDATIONS -II	3	1	0	4

Course objective: The objective of this course is to familiarize the engineering students with techniques of solving Ordinary Differential Equations, Partial Differential Equation, Laplace Transform and Function of complex variable and its application in real world. It aims to equip the students with adequate knowledge of mathematics that will enable them in formulating problems and solving problems analytically.

Pre-requisites:Knowledge of Engineering Mathematics –I and Mathematics upto 12th standard.

Course Contents / Syllabus

UNIT-I Multivariable Calculus

8 hours

Multiple integration: Double integral, Triple integral, Change of order of integration, Change of variables, Application: Areas and volume, Improper integrals, Beta & Gama function and their properties, Dirichlet's integral and its applications.

UNIT-II Ordinary Differential Equation of Higher Order

10 hours

Linear differential equations of nth order with constant coefficients, Complementary function and Particular integral, Simultaneous linear differential equations, Solution of second order differential equations by changing dependent & independent variables, Method of variation of parameters, Application of ordinary differential equation.

UNIT-III Partial Differential Equation

8 hours

Solution of first order Lagrange's linear partial differential equations, Second order linear partial differential equations with constant coefficients(homogeneous and non-homogeneous), classification of second order partial differential equations.

UNIT-IV | Laplace Transform

8 hours

Laplace transform, Existence theorem, Laplace transforms of derivatives and integrals, Initial and final value theorems, Unit step function, Dirac- delta function, Laplace transform of periodic function, Inverse Laplace transform, Convolution theorem, Application to solve simple linear and simultaneous differential equations.

UNIT-V Aptitude-II

8 hours

Ratio, Proportion & Partnership, Problem of ages, Allegation & Mixture, Direction, Blood relation, Simple & Compound interest

Course outcome:

CO 1 Apply multiple integral to find area and volume. K₃

CO 2	Apply the concept of differentiation to solve differential equations.	K ₃
CO 3	Illustrate the solution of partial differential equation of second	K_2
	order.	
CO 4	Apply the Laplace transform to solve ordinary differential equations	K ₃
CO 5	Solve the problems of Proportion & Partnership, Problem of ages, Allegation & Mixture, Direction, Blood relation, Simple & Compound interest	K ₃

Text books

- (1) B. V. Ramana, Higher Engineering Mathematics, Tata McGraw-Hill Publishing Company Ltd..
- (2) B. S. Grewal, Higher Engineering Mathematics, Khanna Publisher.

Reference Books

- 1. E. Kreyszig, Advance Engineering Mathematics, John Wiley & Sons.
- 2. Peter V. O'Neil, Advance Engineering Mathematics, Thomson (Cengage) Learning.
- 3. Maurice D. Weir, Joel Hass, Frank R.Giordano, Thomas, Calculus, Eleventh Edition, Pearson.
- 4. G.B Thomas, R L Finney, Calculus and Analytical Geometry, Ninth Edition Pearson.
- 5. James Ward Brown and Ruel V Churchill, Fourier Series and Boundary Value Problems, 8th Edition-Tata McGraw-Hill
- 6. D. Poole, Linear Algebra: A Modern Introduction, 2nd Edition, Brooks/Cole.
- 7. Veerarajan T., Engineering Mathematics for first year, Tata McGraw-Hill, New Delhi.
- 8. Charles E Roberts Jr, Ordinary Diffrential Equations, Application, Model and Computing, CRC Press T&F Group.
- 9. Ray Wylie C and Louis C Barret, Advanced Engineering Mathematics, 6th Edition, Tata McGraw-Hill.
- 10. P. Sivaramakrishna Das and C. Vijayakumari, Engineering Mathematics, 1st Edition, Pearson India Education Services Pvt. Ltd.
- 11. Advanced Engineering Mathematics By Chandrika Prasad, Reena Garg Khanna Publishing House, Delhi.
- 12. Quantitative Aptitude by R.S. Aggrawal.

Link:

Unit 1	https://www.youtube.com/watch?v=3BbrC9JcjOU
	https://www.youtube.com/watch?v=-DduB46CoZY
	https://www.youtube.com/watch?v=VvKAuFBJLs0
	https://www.youtube.com/watch?v=4rc3w1sGoNU
	https://www.youtube.com/watch?v=X6kp2o3mGtA&t=1003s
	https://www.youtube.com/watch?v=wtY5fx6VMGQ&t=1151s
	https://www.youtube.com/watch?v=-I3HUeHi1Ys&t=1933s
	https://www.youtube.com/watch?v=kfv9h3c46CI

	https://www.youtube.com/watch?v=9_m36W3cK74
	https://www.youtube.com/watch?v=HQM7XMd5QQo
Unit 2	https://www.youtube.com/watch?v=QI42qcOLKfo&t=7s
	https://www.youtube.com/watch?v=qlyx1kFTqT8
	https://www.youtube.com/watch?v=n_3ZmnVnrc4
	https://www.youtube.com/watch?v=19Vt7ds8Lvw
Unit 3	https://youtu.be/NmRQ3sjp8Eo
	https://youtu.be/gG_bDhPibQo
Unit 4	https://youtu.be/nmp-5tSp-UY
	https://youtu.be/6ANT4eD6fII
	https://youtu.be/c9NibpoQjDk
	https://www.youtube.com/playlist?list=PLNOGIXC4kCBT8G5pWCrH71hmwaAvwsBY3
Unit 5	https://www.GovernmentAdda.com

B. TECH FIRST YEAR					
Course Code	ACSE0203	L	T	P	Credits
Course Title	Design Thinking I	3	1	0	4
Course Object	Course Objectives:				

The objective of this course is to familiarize students with design thinking process as a tool for breakthrough innovation. It aims to equip students with design thinking skills and ignite the minds to create innovative ideas, develop solutions for real-time problems.

Pre-requisites: None

Course Contents / Syllabus

UNIT-I Introduction 8 HOURS

Introduction to design thinking, traditional problem solving versus design thinking, history of design thinking, wicked problems. Innovation and creativity, the role of innovation and creativity in organizations, creativity in teams and their environments, design mindset. Introduction to elements and principles of design, 13 Musical Notes for Design Mindset, Examples of Great Design, Design Approaches across the world

UNIT-II Ethical Values and Empathy

8 HOURS

Understanding humans as a combination of I (self) and body, basic physical needs up to actualization, prosperity, the gap between desires and actualization. Understanding culture in family, society, institution, startup, socialization process. Ethical behavior: effects on self, society, understanding core values and feelings, negative sentiments and how to overcome them, definite human conduct: universal human goal, developing human consciousness in values, policy, and character. Understand stakeholders, techniques to empathize, identify key user problems. Empathy tools- Interviews, empathy maps, emotional mapping, immersion and observations, customer journey maps, and brainstorming, Classifying insights after Observations, Classifying Stakeholders, Do's &Don'ts for Brainstorming, Individual activity- 'Moccasin walk'

UNIT-III Problem Statement and Ideation

10 HOURS

Defining the problem statement, creating personas, Point of View (POV) statements. Research-identifying drivers, information gathering, target groups, samples, and feedbacks. Idea Generation-basic design directions, Themes of Thinking, inspirations and references, brainstorming, inclusion, sketching and presenting ideas, idea evaluation, double diamond approach, analyze – four W's, 5 why's, "How Might We",Defining the problem using Ice-Cream Sticks, Metaphor & Random Association Technique, Mind-Map,ideation activity games - six thinking hats, million-dollar idea, introduction to visual collaboration and brainstorming tools - Mural, JamBoard

UNIT-IV Critical Thinking

6 HOURS

Fundamental concepts of critical thinking, the difference between critical and ordinary thinking, characteristics of critical thinkers, critical thinking skills- linking ideas, structuring arguments, recognizing incongruences, five pillars of critical thinking, argumentation versus rhetoric, cognitive

bias, tribalism, and politics. Case study on applying critical thinking on different scenarios.

UNIT-V Logic and Argumentation

8 HOURS

The argument, claim, and statement, identifying premises and conclusion, truth and logic conditions, valid/invalid arguments, strong/weak arguments, deductive argument, argument diagrams, logical reasoning, scientific reasoning, logical fallacies, propositional logic, probability, and judgment, obstacles to critical thinking. Group activity/role plays on evaluating arguments

Course outcome: After completion of this course, students will be able to

CO 1	Develop a strong understanding of the design process and apply it in	K2,K3
	a variety of business settings	
CO 2	Analyze self, culture, teamwork to work in a multidisciplinary	K3
	environment and exhibit empathetic behavior	
CO 3	Formulate specific problem statements of real time issues and	K3,K6
	generate innovative ideasusing design tools	
CO 4	Apply critical thinking skills in order to arrive at the root cause from	K3
	a set of likely causes	
CO 5	Demonstrate an enhanced ability to apply design thinking skills for	K3,K4
	evaluation of claims and arguments	

Textbooks

- 1. Arun Jain, UnMukt: Science & Art of Design Thinking, 2020, Polaris
- 2. Jeanne Liedta, Andrew King and Kevin Benett, Solving Problems with Design Thinking Ten Stories of What Works, 2013, Columbia Business School Publishing
- 3. RR Gaur, R Sangal, G P Bagaria, A Foundation Course in Human Values and Professional Ethics, First Edition, 2009, Excel Books: New Delhi

Reference Books

- 1. Vijay Kumar, 101 Design Methods: A Structured Approach for Driving Innovation in Your Organization, 2013, John Wiley and Sons Inc, New Jersey
- 2. BP Banerjee, Foundations of Ethics and Management, 2005, Excel Books
- 3. Gavin Ambrose and Paul Harris, Basics Design 08: Design Thinking, 2010, AVA Publishing SA
- 4. Roger L. Martin, Design of Business: Why Design Thinking is the Next Competitive Advantage, 2009, Harvard Business Press, Boston MA

NPTEL/ YouTube/ Web Link

Unit I

https://nptel.ac.in/courses/110/106/110106124/

https://nptel.ac.in/courses/109/104/109104109/

https://designthinking.ideo.com/

https://blog.hypeinnovation.com/an-introduction-to-design-thinking-for-innovation-managers

https://www.creativityatwork.com/design-thinking-strategy-for-innovation/

https://www.youtube.com/watch?v=GFffb2H-gK0

Unit II

https://aktu.ac.in/hvpe/

http://aktu.uhv.org.in/

https://nptel.ac.in/courses/110/106/110106124/

https://swayam.gov.in/nd1 noc19 mg60/preview

Unit III

https://nptel.ac.in/courses/110/106/110106124/

https://swayam.gov.in/nd1 noc19 mg60/preview

https://www.udemy.com/course/design-thinking-for-beginners/

https://www.designthinking-methods.com/en/

https://www.interaction-design.org/literature/article/personas-why-and-how-you-should-use-them

Unit IV

https://www.forbes.com/sites/sap/2016/08/25/innovation-with-design-thinking-demands-critical-

thinking/#340511486908

https://www.criticalthinking.org/pages/defining-critical-thinking/766

Unit V

https://www.udemy.com/course/critical-thinker-academy/

https://swayam.gov.in/nd2_aic19_ma06/preview

Course Code	e AEC0201	LTP	Credits
Course Title	Basic Electrical and Electronics Engineering	3 1 0	4
Course obj	ective:		
	 To provide the basics of DC and AC analysis of (Sin phase) electrical circuits. To study the basics of transformer and calculate its efficiency. To impart elementary knowledge of Power System Coand Energy Consumption. To provide the knowledge of Diode, Display devices, Op-Aits application. 	ency. omponent	s, Earthing
Pre-requis	ites: Basic knowledge of 12th Physics and Mathematics		
	Course Contents / Syllabus		
UNIT-I	D.C CIRCUIT ANALYSIS AND NETWORK THEOREMS		10
	Concept of network, Active and passive elements, voltage current sources, concept of linearity and linear network, unilat and bilateral elements, source transformation, Kirchoff's Law: l and nodal methods of analysis, star delta transformation, netw theorems: Superposition theorem, Thevenin's theorem, Norte theorem, maximum power transfer theorem.	eral oop ork	
UNIT-II	STEADY STATE ANALYSIS OF AC CIRCUIT		10
	Single phase AC circuit: AC fundamentals, concept of phase phasor representation of sinusoidally varying voltage and curr analysis of series and parallel RLC circuits, j-notation, Diffe types of power, power factor, resonance in series and paracircuits.	rent,	
	Three phase AC circuit: Advantages of three phase circuits voltage and current relations in star and delta connections.	cuit,	
UNIT-III	SINGLE PHASE TRANSFORMER AND ELEMENTS POWER SYSTEM Single Phase Transformer: Principle of operation, construct EMF equation, equivalent circuit, losses and efficiency.		09
	Introduction to Elements of Power System: General layou Power system, Components of Distribution system: Switch F Unit (SFU), MCB, ELCB, MCCB, Importance of Earth Elementary calculations for energy consumption, Battery Backup	Suse ing,	

OITI	IV SEMICONDUCTOR DIODE AND THEIR APPLICATIONS	10
	Introduction of Semiconductors: Intrinsic and Extrinsic, P-N Junction Diode: Depletion layer, V-I characteristics, Half and Full Wave rectification, Clippers, Breakdown Mechanism: Zener and Avalanche, Zener Diode as Shunt Regulator.	10
	Display Devices Liquid Crystal Display (LCD), Light Emitting Diode (LED), Organic-Light Emitting Diode (O-LED), 7- segment display.	
UNIT	OPERATIONAL AMPLIFIERS Introduction, Op-Amp Basic, Practical Op-Amp Circuits (Inverting Amplifier, Noninverting Amplifier, Summing Amplifier, Integrator, Differentiator). Electronic Instrumentation	09
	Digital Multimeter (DMM), Types of sensor, Introduction to IoT and its application.	
Cours	e outcome: After successful completion of this course students wil	l be able to
00.1		
CO 1	Apply the principle of KVL/KCL and network theorems for	
COT	Apply the principle of KVL/KCL and network theorems for analysis of D.C circuit.	
CO 2	analysis of D.C circuit. Analyze the steady state behavior of single phase and three phase AC electrical circuits.	
	analysis of D.C circuit. Analyze the steady state behavior of single phase and three phase	
CO 2	analysis of D.C circuit. Analyze the steady state behavior of single phase and three phase AC electrical circuits. Illustrate and analyze the working principles of a single phase transformer, efficiency, and components of Power system, Earthing,	
CO 2	analysis of D.C circuit. Analyze the steady state behavior of single phase and three phase AC electrical circuits. Illustrate and analyze the working principles of a single phase transformer, efficiency, and components of Power system, Earthing, and energy calculation. Explain the construction, working principle, and application of PN	
CO 2 CO 3 CO 4 CO 5	analysis of D.C circuit. Analyze the steady state behavior of single phase and three phase AC electrical circuits. Illustrate and analyze the working principles of a single phase transformer, efficiency, and components of Power system, Earthing, and energy calculation. Explain the construction, working principle, and application of PN junction diode, Zener diode and Display devices. Explain the concept of Op-Amp, Digital multimeter, Sensors,IoT and	
CO 2 CO 3 CO 4 CO 5	analysis of D.C circuit. Analyze the steady state behavior of single phase and three phase AC electrical circuits. Illustrate and analyze the working principles of a single phase transformer, efficiency, and components of Power system, Earthing, and energy calculation. Explain the construction, working principle, and application of PN junction diode, Zener diode and Display devices. Explain the concept of Op-Amp, Digital multimeter, Sensors,IoT and its applications.	
CO 2 CO 3 CO 4 CO 5 Text b 1.	analysis of D.C circuit. Analyze the steady state behavior of single phase and three phase AC electrical circuits. Illustrate and analyze the working principles of a single phase transformer, efficiency, and components of Power system, Earthing, and energy calculation. Explain the construction, working principle, and application of PN junction diode, Zener diode and Display devices. Explain the concept of Op-Amp, Digital multimeter, Sensors,IoT and its applications.	
CO 2 CO 3 CO 4 CO 5 Text b 1. 2. 3.	analysis of D.C circuit. Analyze the steady state behavior of single phase and three phase AC electrical circuits. Illustrate and analyze the working principles of a single phase transformer, efficiency, and components of Power system, Earthing, and energy calculation. Explain the construction, working principle, and application of PN junction diode, Zener diode and Display devices. Explain the concept of Op-Amp, Digital multimeter, Sensors,IoT and its applications. Dooks (Atleast3) D. P. Kothari and I. J. Nagrath, "Basic Electrical Engineering", Tata McGraw FD. C. Kulshreshtha, "Basic Electrical Engineering", McGraw Hill. C.L. Wadhwa, Basic Electrical Engineering, Pearson Education	
CO 2 CO 3 CO 4 CO 5 Text b 1. 2. 3. 4.	analysis of D.C circuit. Analyze the steady state behavior of single phase and three phase AC electrical circuits. Illustrate and analyze the working principles of a single phase transformer, efficiency, and components of Power system, Earthing, and energy calculation. Explain the construction, working principle, and application of PN junction diode, Zener diode and Display devices. Explain the concept of Op-Amp, Digital multimeter, Sensors,IoT and its applications. DOKS (Atleast3) D. P. Kothari and I. J. Nagrath, "Basic Electrical Engineering", Tata McGraw FD. C. Kulshreshtha, "Basic Electrical Engineering", McGraw Hill. C.L. Wadhwa, Basic Electrical Engineering, Pearson Education J.B. Gupta, Basic Electrical Engineering, Kataria& Sons	Hill.
CO 2 CO 3 CO 4 CO 5 Text b 1. 2. 3. 4. 5.	analysis of D.C circuit. Analyze the steady state behavior of single phase and three phase AC electrical circuits. Illustrate and analyze the working principles of a single phase transformer, efficiency, and components of Power system, Earthing, and energy calculation. Explain the construction, working principle, and application of PN junction diode, Zener diode and Display devices. Explain the concept of Op-Amp, Digital multimeter, Sensors,IoT and its applications. Dooks (Atleast3) D. P. Kothari and I. J. Nagrath, "Basic Electrical Engineering", Tata McGraw FD. C. Kulshreshtha, "Basic Electrical Engineering", McGraw Hill. C.L. Wadhwa, Basic Electrical Engineering, Pearson Education	Hill.

Reference Books (Atleast 3)

- 1. E. Hughes, "Electrical and Electronics Technology", Pearson, 2010.
- 2. L. S. Bobrow, "Fundamentals of Electrical Engineering", Oxford University Press.
- 3. V. D. Toro, "Electrical Engineering Fundamentals", Pearson India.
- 4. David A. Bell, "Electronic Devices and Circuits", Latest Edition, Oxford University Press.

	acob Mil dition, T	llman, C.C. Halkias, Stayabratajit, "Electronic Devices and Circuits", Latest TMH.
NPTEI	_/Yout	tube/ Faculty Video Link:
Unit 1	1.	https://youtu.be/FjaJEo7knF4
	2.	https://youtu.be/UsLbB5k9iuY
	3.	https://youtu.be/1QfNg965OyE
	4.	https://youtu.be/wWihXHCOmUc
Unit 2	5.	https://youtu.be/ulGKCeOoR88
	1.	https://youtu.be/YLGrugmDvc0
	2.	https://youtu.be/0f7YkVorOmY
	3.	https://youtu.be/LM2G3cunKp4
	6.	https://youtu.be/S5464NnKOq4
Unit 3	1.	https://youtu.be/GgckE4H5AJE
	2.	1 0
	3.	* / * * * *
	4.	https://youtu.be/GROtUE6ILc4
	7.	
Unit 4	1.	https://youtu.be/EdUAecpYVWQ?list=PLwjK_iyK4LLBj2yTYPYKFKdF6kIg0ccP2
	2.	https://youtu.be/MZPeRlst8rQ
	3.	https://youtu.be/qQucInufX-s
	4.	https://youtu.be/tPFI2 PdCYA
	8.	https://youtu.be/zA-UtZ-s9GA
Unit 5	1.	https://youtu.be/AuZ00cQ0UrE?list=PLwjK_iyK4LLDBB1E9MFbxGCEnm
		MMOAXOH
	2.	https://youtu.be/aU24RWIgJVs?list=PLwjK_iyK4LLDBB1E
		https://youtu.be/c5NeTnp_poA
		https://youtu.be/KLGbPgls18k
	5.	https://youtu.be/UFJzQH3G1Ko?list=PLVrieKUj5RceFRq5MKy-f- EHdumStFPLt

		B. TECH FIRST YEAR							
Course	Course Code ACSE0202 L T P Credit								
Course	Course Title Problem solving using Advanced Python			1	0	4			
Course	objectiv	ve: The objective of the course is to make its str	ude	nts	ab	le			
1	1 To learn the Object Oriented Concepts in Python								
2	To learn the concept of reusability through inheritance and polymorphism								
3	3 To impart the knowledge of functional programming								
4 To learn the concepts of designing graphical user interfaces									
5	To explo	ore the knowledge of standard Python libraries							

Pre-requisites:Students are expected to have basic knowledge of programming concepts of python programming.

Course Contents / Syllabus

UNIT-I Classes and Objects

8 hours

Introduction: Python Classes and objects, User-Defined Classes, Encapsulation, Data hiding , Class Variables and Instance Variables, Instance methods, Class method, static methods, constructor in python, parametrized constructor, Magic Methods in python, Object as an argument, Instances as Return Values, namespaces

UNIT-II Object Oriented Concepts

8 hours

Introduction to the Specialization, Inheritance, Types of inheritance, Invoking the Parent Class's Method, Method overriding, abstract class, MRO and super (), Polymorphism Introspection: Introspecting types, Introspecting objects, Introspecting scopes, inspect modules, introspect tools

UNIT-III Functional Programming

8 hours

Map, filter, Reduce, Comprehensions, Immutability, Closures and Decorators, generators, Co-routines, iterators, Declarative programming

UNIT-IV | **GUI Programming**

8 hours

Ipywidgets Package, Numeric Widgets, Boolean Widgets, Selection Widgets, String Widgets, Date Picker, Color Picker, Container Widgets, Creating a GUI Application, Tkinter, button, canvas.

UNIT-V Libraries in Python

8 hours

NumPy: Basic Operation, Indexing, slicing and Iterating, multidimensional arrays, NumPy Data types, Reading and writing data on Files, Pandas: Series and Data Frames, Grouping, aggregation, Merge Data Frames, Generate summary tables, Group data into logical pieces, Manipulation of data. SciPy: Introduction to SciPy, Create function, modules of SciPy. Matplotlib: Scatter plot, Bar charts, histogram, Stack charts, Legend title Style, Figures and subplots, Plotting function in pandas, Labelling and arranging figures, Save plots. Seaborn: style function, color palettes, distribution plots, category plot, regression plot.

Course outcome: At the end of course, the student will be able to

CO 1	Define classes and create instances in python	K_1, K_2
CO 2	Implement concept of inheritance and polymorphism using python	K ₃
CO 3	Implement functional programming in python	K ₂
CO 4	Create GUI based Python application	K ₃
CO 5	Applythe concept of Python libraries to solve real world problems	K ₃ , K ₆

Text books

- (1) Magnus Lie Hetland, "Beginning Python-From Novice to Professional"—Third Edition, Apress
- (2) Peter Morgan, Data Analysis from Scratch with Python, AI Sciences
- (3) Allen B. Downey, "Think Python: How to Think Like a Computer Scientist", 2nd edition, Updated for Python 3, Shroff/O'Reilly Publishers, 2016
- (4) Miguel Grinberg, Developing Web applications with python, OREILLY

Reference Books

- (1) Dusty Phillips, Python 3 Object-oriented Programming Second Edition, O'Reilly
- (2) Burkhard Meier, Python GUI Programming Cookbook Third, Packt
- (3) DOUG HELLMANN, THE PYTHON 3 STANDARD LIBRARY BY EXAMPLE, :Pyth 3 Stan Libr Exam 2 (Developer's Library) 1st Edition, Kindle Edition.
- (4) Kenneth A. Lambert, —Fundamentals of Python: First Programs , CENGAGE Learning, 2012.

E-books& E-Contents:

- $(1) \underline{https://www.pdfdrive.com/a-python-book-beginning-python-advanced-python-and-python-exercises-e125280.html$
- $(2) \underline{https://www.pdfdrive.com/a-python-book-beginning-python-advanced-python-and-python-e9236005.html\\$
- (3) https://www.pdfdrive.com/learn-python-in-one-day-and-learn-it-well-python-for-beginners-with-hands-on-project-the-only-book-you-need-to-start-coding-in-python-immediately-e183833259.html
- $(4) \underline{https://www.pdfdrive.com/python-programming-python-programming-for-beginners-python-programming-for-intermediates-d180663309.html}\\$
- (5) https://www.pdfdrive.com/python-programming-python-programming-for-beginners-python-programming-for-intermediates-d180663309.html
- (6) https://realpython.com/tutorials/advanced/

Reference Links

Unit 1-https://nptel.ac.in/courses/106/106/106106145/

Unit-2-https://www.python-course.eu/python3 inheritance.php

Unit -3 https://realpython.com/courses/functional-programming-python/

Unit-4: https://realpython.com/python-gui-tkinter/

Unit-5: https://nptel.ac.in/courses/106/107/106107220/

https://nptel.ac.in/courses/106/106/106106212/

https://nptel.ac.in/courses/106/105/106105152/

https://www.youtube.com/watch?v=98YeQpmQeH8

https://www.youtube.com/watch?v=u9x475OGj_U

https://www.youtube.com/watch?v=HFW7eA9wUxY

https://www.youtube.com/watch?v=byHcYRpMgI4

https://www.youtube.com/watch?v=9N6a-VLBa2I

https://www.youtube.com/watch?v=Ta1bAMOMFOI

https://www.youtube.com/watch?v=FsAPt 9Bf3U

https://www.youtube.com/watch?v=LwPTfwlry1s

https://www.youtube.com/watch?v=YXPyB4XeYLA

https://www.youtube.com/watch?v=dVr7r7QgLrk&t=21s

Students may follow Links given below to get certification in course of Advanced python

Link for Certification in Python

https://swayam.gov.in/nd1_noc20_cs36/preview

https://swayam.gov.in/nd1_noc20_cs46/preview

	B.TECH FIRST YEAR(Foreign Language)				
Course Code	AASL0202	L	Т	Р	Credit
Course Title	French	2	0	0	02
Course objec	tive:				
1	An introduction to French language and culture - Stulearn to understand and articulate in day to day, real-situations.			s will	
2	The course provides a foundation in the four basic sl LSRW (Listening, Speaking, Reading, and Writing) language learning.				
Pre-requisite	:				1
• The stu	dent should be able to communicate in English.				
	Course Contents / Syllabus				
UNIT-I	Introduction to French		7 Hours		
➤ Basic g	reetings and introductions				
➤ Different	nces and similarities between English and French alpha	be	ts		
➤ Recogn	ize and spell simple words and phrases in French				
> Commo	only used nouns and adjectives				
UNIT-II	Vocabulary Building				8 Hour
> Introdu	ce oneself and others				
➤ Identify	, speak and understand the days of the week/ months/ s	ea	so	ns/co	olours
➤ Speak a	nd understand simple weather expressions				
➤ Underst	and, ask and answer about date of birth/ important date	s a	ın	d age	;
➤ Identify	, understand and write numbers from $1-60$				
	masculine and feminine of regular nouns and adjective rouge/sympa)	s (pe	etit/ g	grand/
UNIT-III	Everyday Common Simple Sentences				7 Hour

- > In the city/ naming places and buildings
- > Means of transport / basic directions
- > Listen to, understand, and respond to everyday conversation
- > Respond to questions about ourselves and family members
- > Use the singular and plural of regular nouns (-s).

UNIT-IV	Reading	10 Hours

- > Food, drink, groceries and meal
- ➤ Everyday life/ telling time
- > Making appointments
- > Use definite and indefinite articles.

UNIT-V Writing 8 Hours

- > Fill in a simple form (fiched'inscription/carte d'identité)
- ➤ Describe pictures (Speak and Write)
- > Write a short text on oneself

Course outcome

At the end of the course students will be able to

CO 1	Recognize the basic sounds, letters, numbers, words and phrases of French.	
CO 2	Develop basic French vocabulary	
CO 3	Use simple phrases in real life conversations	
CO 4	Read simple sentences	
CO 5	Write simple sentences and fill in a form	

	B.TECH FIRST YEAR (Foreign Language)		
Course Code	AASL0203	LTP	Credit
Course Title	German	2 0 0	02
Course objec	tive:	I	1
1	An introduction to German language and culture. Students will learn to understand and articulate in day to day real-life situations.		
2	The course provides a foundation in the four basic skills LSRW (Listening, Speaking, Reading, and Writing) of language learning.		
Pre-requisite: The stude	s: ent should be able to communicate in basic English.		
	Course Contents / Syllabus		
UNIT-I	UNIT-I Introduction to German		ours
	entence,		
UNIT-II	Vocabulary building	(Hours
hobbies,numbers	ary building – the alphabet, s, months, seasons r: articles, singular and plural forms		
UNIT-III	Everyday common simple sentences	-	Hours
means of transp Grammar: defin	ing places and buildings, ort, basic directions ite and indefinite articles; and nicht; imperative		
UNIT-IV	Reading	7	Hours

food, drink, family / groceries and meals

Grammar: the accusative

Everyday life, telling time, making appointments

Grammar: prepositions am, um, von. bis; modal verbs, possessive articles

Leisure activity, celebrations

Grammar: separable verbs, the accusative, past tense of to have and to be

UNIT-V Writing 7 Hours

Contacts, filling basic information and forms

Grammar: dative

A short text about oneself. Grammar: changing prepositions

Professions

Grammar: perfect tense Clothes Health and the body Grammar: perfect tense and dative

Grammar: the imperative and modal verbs

Course outcome:

At the end of the course students will be able to

Text books		
CO 5	Write simple sentences	
CO 4	Read simple sentences	
CO 3	Use simple phrases in everyday conversations	
CO 2	Recognise the foundational vocabulary	
CO 1	Understand and be familiar with basic German and the culture	

- 1. NETZWERK Deutsch alsFremdsprache A1(Goyal, New Delhi, 2015)
- 2. Lagune 1
- 3. Schulz-Griesbach: Deutsch alsFremdsprache. Grundstufe in einem Band (for Grammar)

Online Practice Material

- 1- https://www.goethe.de/en/spr/kup/prf/sd1/ueb.html
- 2 http://www.deutschkurse.passau.de/JM/images/stories/SKRIPTEN/a1 skript gr.pdf
- 3 https://www.schubert-verlag.de/aufgaben/arbeitsblaetter-al-z/al-arbeitsblaetter-index-z.htm

B.TECH FIRST YEAR (Foreign Language)								
Course C	Course Code AASL0204 LTP Credit							
Course Title		Japanese	2 0 0	02				
Course o	bjective		·					
An introduction to Japanese language and culture. Students will learn to understand and articulate in day to day real-life situations.								
2	2 The course provides a foundation in the four basic skills LSRW (Listening,							
	Speakin	g, Reading, and Writing) of language	age learning.					

Pre-requisites:

The student should be able to communicate in basic English.

The student should be keen to learn the language.

Course Contents / Syllabus

UNIT-I Introduction to Japanese 8 Hours

Introduction to Japanese alphabet (Hirangana), phonetics and pronunciation.

- Introducing ourselves and others,
- Introduction to Japanese Language
- Types of Japanese scripts- HIRANGANA, KATAKANA,
- Basic pronunciation rules
- Time and numbers telling and asking the time, counting cardinal numbers,
- Grammar different types of verbs, nouns number & gender, pronouns, present and simple past tense.

UNIT-II Vocabulary building 8 Hours

Use simple sentences to answer basic personal questions

- Expressing gratitude
- Invitations
- Talking about plans
- Holidays
- Hotels & restaurants
- Town & country

Word order – sentence, question, negative

UNIT-III	Everyday common simple sentences	8 Hours

- Customer and shopkeeper
- Making a request
- Home/ Relatives/ Fruits/ Vegetables/Animals Grammar- Singular vs. Plural Question formation

UNIT-IV Reading 8 Hours

- Transportation
- Week /Month names
- Shopping

Basic Japanese grammar rules – particles: \mathfrak{D} (ka), \mathfrak{l} (wa), \mathfrak{O} (no), \mathfrak{E} (to), \mathfrak{E} (o), \mathfrak{l} (ni), \mathfrak{t} (mo), \mathfrak{D} (ga), \mathfrak{P} (ya).

Grammar- Present, Past, Future

UNIT-V Writing 8 Hours

• Write short text on oneself

Grammar- Pronouns – subject, object, possessive, Modal verbs

Course outcome:

At the end of the course students will be able to

CO1	understand the basics of Japanese Language and its script.
CO2	recognise the foundational vocabulary.
CO3	use simple phrases in everyday conversations.
CO4	read simple sentences.
CO5	write simple sentences

References:

- https://www.youtube.com/watch?v=6p9Il j0zjc&ab channel=LearnJapanesewithJapanesePod101.com
- https://books.google.co.in/books?id=4nHnMa4ZwMC&newbks=0&printsec=frontcover&dqminna+no+n ihongo&hl=en&source=newbks fb&redir esc=y#v=onepage&q=minna%20no%20nihongo&f=false

		B. TECH FIRST YEAR		
Course (Code	AEC0251	LTP	Credit
Course Title Basic Electrical		Basic Electrical And Electronics Engineering Lab	0 0 2	01
		Suggested list of Experiment		
Sr. No.	Name	of Experiment		CO
1	To Veri	fy Kirchhoff's laws of a circuit		1
2		y Superposition Theorem of a circuit		1
3		fy Thevenin's Theorem of a circuit		1
4	To Veri	fy Norton's Theorem of a circuit		1
5	To Veri	fy Maximum Power Transfer Theorem of a circuit		1
6		ement of power and power factor in a single phase ac	series inductiv	e 2
		nd study improvement of power factor using capacitor		
7	Study of frequence	f phenomenon of resonance in RLC series circuit and	obtain resonar	ıt 2
8	Determination of efficiency by load test on a single phase transformer having constant input voltage using stabilizer.			g 3
9		d Calibration of single phase energy meter.		
10	To design	o design half wave rectifier circuits using diode.		
11	To gene	erate random numbers using 7-Segment display.		4
12	Study o using C	f Cathode Ray Oscilloscope and measurement of differ RO.	ent parameter	s 4
13		n and perform Adder and Subtractor circuit using Op-Amp).	5
14		erstand the concept of Wireless Home Automation System colling lights and fans.	n based on Io	Γ 5
15		late and draw different electrical parameter using MATLA	AB/Simulink fo	r 1,4
16				
Lab Co	urse Oi	itcome: After successful completion of this course stu	dents will be a	ible to:
CO	1	Apply the principle of KVL/KCL and theorem to analysis	s DC Electric c	ircuits.
CO	2	Demonstrate the behavior of AC circuits connected to si	ngle phase AC	supply and
		measure power in single phase as well as three phase elec	trical circuits.	
CO	3	Calculate efficiency of a single phase transformer and end	ergy consumpti	on.
СО	4	Understand the concept and applications of diode, Op-An	np,sensors and	IoT.

NPTEL/ YouTube/ Faculty Video Link:

1. Virtual Lab Website"http://www.vlab.co.in/

B.TECH FIRST YEAR					
Lab Cod	e ACSE0252 L T	P	Credit		
Lab Title Problem Solving using Advanced Python Lab 0			1		
Course o	utcome: At the end of course, the student will be abl	e to			
CO 1	Write programs to create classes and instances in python				
CO 2	write programs to Implement concept of inheritance and polymorphism using python	K ₂ ,	K ₃		
CO 3	Write programs using functional programming in python	K ₄			
CO 4	write programs to create GUI based Python application	K _{3,}	K ₄		
CO 5	Developing real life applications using python libraries to solve real world problems	K ₄ ,	K ₆		

List of Experiment:

S.No.	Name of Experiment			
	Class and Methods			
1	Python program to demonstrate instantiating a class.			
2	Python program to demonstrate use of class method and static method			
3	Python program to implement constructors.			
4	Python program to show that the variables with a value assigned in the class			
	declaration, are class variables and variables inside methods and constructors are			
	instance variables.			
5	Python program to create Bank-account class with deposit, withdraw function			
	Inheritance			
6	Python program to demonstrate single inheritance			
7	Python program to demonstrate multilevel inheritance			
8	Python program to demonstrate multiple inheritance			
9	Python program to demonstrate hierarchical inheritance			
10	Python program to demonstrate hybrid inheritance			
	Polymorphism			
11	Python program to demonstrate in-built polymorphic function			
12	Python program to demonstrate user defined polymorphic functions			
13	Python program to demonstrate method overriding			
	Functional Programming			
14	Python program to demonstrate working of map			
15	Python program to demonstrate working of filter			
16	Python program to demonstrate working of reduce			
17	Python program to demonstrate immutable data types			
9 10 11 12 13 14 15 16	Python program to demonstrate hierarchical inheritance Python program to demonstrate hybrid inheritance Polymorphism Python program to demonstrate in-built polymorphic function Python program to demonstrate user defined polymorphic functions Python program to demonstrate method overriding Functional Programming Python program to demonstrate working of map Python program to demonstrate working of filter Python program to demonstrate working of reduce			

18	Python program to demonstrate Monkey Patching in Python		
19	Python program to demonstrate decorators with parameters in python		
20	Python program to demonstrate conditional decorators		
21	Python program to demonstrate nested decorators		
22	Python program to demonstrate chain multiple decorators		
23	Python program to demonstrate use of generators		
24	Python program to demonstrate working of iterators		
25	Write a Python program to create a table and insert some records in that table.		
	Finally selects all rows from the table and display the records.		
	GUI Programming		
26	Python Program to understand working of various Tkinter widgets		
27	Create a Distance-time GUI calculator using Tkinter		
28	Write a NumPy program to calculate the difference between the maximum and		
	the minimum values of a given array along the second axis.		
29	Write a Python program to create a 2-D array with ones on the diagonal and zeros		
	elsewhere. Now convert the NumPy array to a SciPy sparse matrix in CSR		
	format.		
30	Write a Python program to add, subtract, multiple and divide two Pandas Series.		
31	Write a program to Create Your Plot using python. Also add and delete axes.		
32	Write a program to plot data using seaborn and show the plot.		

		B. TECH FIRST YEAR			
Course Code		AME0251 L	TP	Credit	
Course	Γitle	Digital Manufacturing Practices 0	0 3	1.5	
Course	bjecti	ive:			
1	To	o impart knowledge to students about the latest technol-	ogical de	elopments in	
		anufacturing technology.			
2	To make the students capable to identify and use primary machine tools for				
		anufacturing of job/product.			
3		omake the students understand constructional features,	, principle	e and coding/	
		ogramming of CNC machines.			
4		explain current and emerging 3D printing technologies		tries.	
5.		o impart fundamental knowledge of Automation and Ro	botics.		
Pre-requ	isites	Basic knowledge about materials and their properties			
		Course Contents / Syllabus			
UNIT-I	В	asics of Manufacturing processes	3	Hours	
Introduction	on to v	workshop layout, engineering materials, mechanical	propertie	es of metals,	
introduction	on to ma	anufacturing processes, concept of Industry 4.0.			
UNIT-II	\mathbf{N}	lachining processes	5	Hours	
Introduction	on to co	onventional and CNC machines, machining parameters a	and prima	ry operations,	
CNC prog	rammir	ng- G& M Codes			
UNIT-II	$\mathbf{I} \mid \mathbf{A}$	dditive manufacturing (3D printing)	3	Hours	
Introduction	on to	additive manufacturing, 3D printing technologies,	reverse	engineering,	
introduction	on to in	jection moulding.	<u>.</u>		
UNIT-IV	$V \mid \mathbf{A}$	utomation and Robotics	3	Hours	
Introduction	on to b	asics of automation and robotics, classification based	on geom	etry and path	
movement	s. PTP	motion using robot arm.			
Total ho	urs:1	4			
Course of	outcon	ne: After completion of this course students will be a	able to		
CO 1	Under	stand various manufacturing process which are appl	lied in th	ie K ₁ , K ₂	
	indust	ry.			
CO 2	Dame	naturate the construction and weather of converting	1	, V V	
CO 2					
	10018 8	and computer controlled machine tools.			
CO 3	Under	stand the programming techniques of CNC machines a	nd Robot	c K ₁ , K ₂	
005		some me brogramme commenters of or to manimes a		121, 122	

	arms.				
CO 4	Use the different 3D printing techniques.	K_1, K_2			
Text bo	ooks				
	e in Workshop technology by B.S. Raghuwanshi, Vol I & II, Dhanpat Rai	& sons, New			
Delhi (3	0%)				
Industria	l automation and Robotics by A.K. Gupta., S K Arora, Laxmi publication ((30%)			
CNC Fu	ndamentals and Programming by P.M Agarwal, V.J Patel, Charotar Publica	tion (25%)			
Refere	nce Books				
(1) Kalp	akjian S. And Steven S. Schmid, "Manufacturing Engineering and Tech	nology", 4tł			
edition, l	Pearson Education India Edition, 2002.(80% syllabus)				
(2) Rapio	d Product Development, Kimura Fumihiko(25% syllabus)				
(3) CNC	Machines by M.Adhitan, B.S Pabla; New age international. (25% syllabu	s)			
(4) CAD	/CAM, by Groover and Zimmers, Prentice Hall India Ltd(25% syllabus)				
	NPTEL/Youtube /Faculty video links:				
Unit 1	https://youtu.be/b1U9W4iNDiQ , https://youtu.be/QZdY3ZRY9RA,				
	https://youtu.be/KX1_NqNTIqw, https://youtu.be/deAIYwPns6w				
Unit2	https://youtu.be/jF4F8Zr2YO8, https://youtu.be/bDpfTzV6StA,				
	https://youtu.be/6G3sHym7YSo				
Unit3	https://youtu.be/TZmYTfPfhNE, https://youtu.be/yW4EbCWaJHE				
Unit4	$\underline{https://youtu.be/K-Zg1-fR9kU} \text{ , } \underline{https://youtu.be/xrwz9lxpMJg} \text{ , }$				
	https://youtu.be/j8vYClEnyk0				

	B.TECH FIRST YEAR					
Course Code Course Title		AME0251	LTP	Credit		
		Digital Manufacturing Practices	0 0 3	1.5		
		Suggested list of Experiment	S			
		(At least 10 experiments to be perfe	ormed)			
Sr. No.		Name of Experimen	ts			
1	To perform facing, turning, taper turning, knurling, grooving and threading					
	operations as per given drawing on lathe machine.					
2	To prepare a T-Shape and U-shape work piece by filing, sawing, drilling in					
	Fitting shop.					
3	To cast a component using a single piece pattern in foundry shop,					
4	To stu	To study the G-M Codes for CNC machine and to perform different machining				
	opera	operations including facing, turning, grooving etc on CNC lathe.				
5	To cut a slot on CNC milling machine as per given drawing.					
6	To make a hole of given diameter on CNC drilling machine.					
7	To study construction and working of FDM 3D printing machine.					
8	To study construction and working of SLA 3D printing machine.					
9	To study the development of drawings using 3D scanner.					
10	To make an air tight bottle cap by using injection moulding.					
11	. To study construction and working of six axis robot (KUKA Sim Pro 3.0.4).					
12	Practice on pneumatic control system using single acting cylinder.					